### Report of Audit

on the

Financial Statements

of the

## Borough of Peapack and Gladstone

in the

County of Somerset New Jersey

for the

Year Ended December 31, 2023

### <u>INDEX</u>

DARTI	<u>PAGES</u>
<u>PART I</u>	
Independent Auditor's Report	1-4
Independent Auditor's Report on Internal Control Over Financial Reporting and on Compliance and Other Matters Based on an Audit of Financial Statements Performed in Accordance with Government Auditing Standards	5-6
	<b>EXHIBITS</b>
<u>Financial Statements - Regulatory Basis</u> <u>Current Fund</u> :	
Balance Sheets - Regulatory Basis Statements of Operations and Changes in Fund Balance - Regulatory Basis Statement of Revenues - Regulatory Basis - Year Ended December 31, 2023 Statement of Expenditures - Regulatory Basis - Year Ended December 31, 2023	"A" "A-1" "A-2" "A-3"
Trust Fund:	
Balance Sheets - Regulatory Basis	"B"
General Capital Fund:	
Balance Sheets - Regulatory Basis Statement of Fund Balance - Regulatory Basis	"C" "C-1"
Sewer Utility Fund:	
Balance Sheets - Regulatory Basis Statements of Operations and Changes in Fund Balance - Regulatory Basis Statement of Fund Balance - Regulatory Basis Statement of Revenues - Regulatory Basis - Year Ended December 31, 2023 Statement of Expenditures - Regulatory Basis - Year Ended December 31, 2023	"D" "D-1" "D-2" "D-3" "D-4"
Public Assistance Fund	
Balance Sheets - Regulatory Basis	"E"
General Fixed Assets Account Group:	
Balance Sheets - Regulatory Basis	"F"
	PAGES
Notes to Financial Statements	7-40

### INDEX (CONTINUED)

	-	<b>EXHIBITS</b>
	Supplementary Schedules – All Funds	
Current Fund:		
Schedule of Due To/From Sinchedule of Property Acquir Schedule of Tax Title Liens Schedule of Revenue Accounts Schedule of 2022 Appropriated Schedule of Tax Overpayments Schedule of Prepaid Taxes Schedule of County Taxes Foundation of Regional School Schedule of Regional School Schedule of Reserve for Regional School Schedule of Reserve for Manual Schedule of Reserve for President Schedule of Reserve for President Schedule of Interfunds - Grants Schedule of Grants Received Schedule of Reserve for Grants Received Schedule Of Reserve for Grants Rece	tions Reserves ents Payable of Taxes Payable (Accounts Payable demption of Outside Liens ster Plan epaid Revenue - Municipal Relief Aid Payable - Grant Fund ent Fund	"A-4" "A-5" "A-6" "A-7" "A-8" "A-9" "A-10" "A-11" "A-12" "A-14" "A-15" "A-16" "A-17" "A-18" "A-20" "A-21" "A-22" "A-23" "A-24" "A-26"
	rious Trust Deposits mal Control Fund Expenditures	"B-1" "B-2" "B-3" "B-4"
Schedule of Reserve for Res Schedule of Reserve for Op Schedule of Reserve for Sta Schedule of Reserve for Pay Schedule of Reserve for Fol Schedule of Reserve for Fire Schedule of Reserve for Fire Schedule of Reserve for Hol	en Space Deposits  Ite Unemployment Insurance  Ite Value Insuranc	"B-5" "B-6" "B-7" "B-8" "B-9" "B-10" "B-11" "B-12" "B-13" "B-14" "B-15" "B-16"

### INDEX (CONTINUED)

	<b>EXHIBITS</b>
General Capital Fund:	
Schedule of Cash Analysis of Capital Cash Schedule of Deferred Charges to Future Taxation - Funded Schedule of Deferred Charges to Future Taxation - Unfunded Schedule of Capital Improvement Fund Schedule of Grants Receivable Schedule of Reserve for Contracts Payable Schedule of Improvement Authorizations Schedule of Serial Bonds Payable Schedule of Due Current Fund Schedule of Due Grant Fund Schedule of Due Open Space Trust Fund Schedule of Bonds and Notes Authorized But Not Issued	"C-2" "C-3" "C-4" "C-5" "C-6" "C-7" "C-8" "C-9" "C-10" "C-11" "C-12" "C-13" "C-14"
Sewer Utility Fund:	
Schedule of Cash Analysis of Capital Cash Schedule of Sewer Use Charges Receivable Schedule of Sewer Use Charge Overpayments Schedule of Due Current Fund Schedule of Improvement Authorizations - Capital Fund Schedule of Due Sewer Utility Capital Fund Schedule of Due Sewer Utility Operating Fund - Capital Fund Schedule of Contracts Payable - Capital Fund Schedule of Encumbrances Payable Schedule of 2022 Appropriation Reserves Schedule of Capital Improvement Fund - Capital Fund Schedule of Reserve for Various Deposits - Capital Fund Schedule of Fixed Capital Authorized and Uncompleted - Capital Fund Schedule of Fixed Capital - Capital Fund Schedule of Deferred Reserve for Amortization - Capital Fund Schedule of Reserve for Amortization - Capital Fund Schedule of Deferred Charges - Expenditure Without an Appropriation	"D-5" "D-6" "D-7" "D-8" "D-9" "D-10" "D-11" "D-12" "D-13" "D-14" "D-15" "D-16" "D-17" "D-18" "D-19" "D-20" "D-21" "D-22"
Public Assistance Fund:	
Schedule of Cash	"E-1"
PART II	<u>PAGES</u>
Statistical Data	41-44
Officials in Office and Surety Bonds	45-46
Comments and Recommendations	47-50
COMMENS AND RECOMMENDATIONS	47-50

### BOROUGH OF PEAPACK AND GLADSTONE PART I INDEPENDENT AUDITOR'S REPORT ON AUDIT OF FINANCIAL STATEMENTS AND SUPPLEMENTARY SCHEDULES AND DATA REPORT ON INTERNAL CONTROL OVER FINANCIAL REPORTING AND ON COMPLIANCE AND OTHER MATTERS BASED ON AN AUDIT OF FINANCIAL STATEMENTS PERFORMED IN ACCORDANCE WITH GOVERNMENT AUDITING STANDARDS FINANCIAL STATEMENTS - REGULATORY BASIS - ALL FUNDS NOTES TO FINANCIAL STATEMENTS - REGULATORY BASIS SUPPLEMENTARY SCHEDULES - ALL FUNDS YEAR ENDED DECEMBER 31, 2023 AND 2022

308 East Broad Street, Westfield, New Jersey 07090-2122
Telephone 908-789-9300 Fax 908-789-8535
E-mail info@scnco.com

### INDEPENDENT AUDITOR'S REPORT

The Honorable Mayor and Members of the Borough Council Borough of Peapack and Gladstone County of Somerset Peapack, New Jersey 07977

### Report on the Audit of the Financial Statements

### Adverse and Unmodified Opinions

We have audited the accompanying balance sheets - regulatory basis of the various individual funds and account group of the Borough of Peapack and Gladstone (the "Borough"), as of and for the years ended December 31, 2023 and 2022, the related statements of operations and changes in fund balance - regulatory basis for the year then ended, and the related statement of revenues - regulatory basis and statement of expenditures - regulatory basis of the various individual funds for the year ended December 31, 2023, and the related notes to the financial statements, which collectively comprise the Borough's regulatory financial statements as listed in the table of contents.

### Adverse Opinion on U.S. Generally Accepted Accounting Principles

In our opinion, because of the significance of the matter discussed in the "Matter Giving Rise to Adverse Opinion" paragraph, the financial statements referred to above do not present fairly, in accordance with accounting principles generally accepted in the United States of America, the financial position of the various individual funds and account group of the Borough as of December 31, 2023 and 2022, or the results of its operations and changes in fund balance for the year then ended or the revenues or expenditures for the year ended December 31, 2023.

### Unmodified Opinion on Regulatory Basis of Accounting

In our opinion, the regulatory financial statements referred to above present fairly, in all material respects, the regulatory basis balances sheets of the various individual funds and account group as of December 31, 2023 and 2022, the regulatory basis statement of operations and changes in fund balance for the years then ended and the regulatory basis statement of revenues and expenditures and changes in fund balance for the year ended December 31, 2023 in accordance with the basis of financial reporting prescribed by the Division of Local Government Services, Department of Community Affairs, State of New Jersey (the "Division") as described in Note 1.

### Basis for Adverse and Unmodified Opinions

We conducted our audit in accordance with auditing standards generally accepted in the United States of America, the audit requirements prescribed by the Division, and the standards applicable to financial audits contained in Government Auditing Standards, issued by the Comptroller General of the United States. Our responsibilities under those standards are further described in the Auditor's Responsibilities for the Audit of the Financial Statements section of our report. We are required to be independent of the Borough and to meet our other ethical responsibilities, in accordance with the relevant ethical requirements relating to our audit. We believe that the audit evidence we have obtained is sufficient and appropriate to provide a basis for our adverse and unmodified audit opinions.

### Matter Giving Rise to Adverse Opinion

As described in Note 1 of the regulatory financial statements, the regulatory financial statements are prepared by the Borough on the basis of the financial reporting provisions prescribed by the Division, which is a basis of accounting other than accounting principles generally accepted in the United States of America, to meet the requirements of New Jersey. The effects on the financial statements of the variances between the regulatory basis of accounting described in Note 1 and accounting principles generally accepted in the United States of America, although not reasonably determinable, are presumed to be material.

### Responsibilities of Management for the Financial Statements

Management is responsible for the preparation and fair presentation of the regulatory financial statements in accordance with the regulatory basis of accounting prescribed by the Division, and for the design, implementation, and maintenance of internal control relevant to the preparation and fair presentation of regulatory financial statements that are free from material misstatement, whether due to fraud or error. In preparing the regulatory financial statements, management is required to evaluate whether there are conditions or events, considered in the aggregate, that raise substantial doubt about the Borough's ability to continue as a going concern for twelve months beyond the financial statement date, including any currently known information that may raise substantial doubt shortly thereafter.

### Auditor's Responsibilities for the Audit of the Financial Statements

Our objectives are to obtain reasonable assurance about whether the regulatory financial statements as a whole are free from material misstatement, whether due to fraud or error, and to issue an auditor's report that includes our opinions. Reasonable assurance is a high level of assurance but is not absolute assurance and therefore is not a guarantee that an audit conducted in accordance with GAAS, *Government Auditing Standards* and audit requirements prescribed by the Division will always detect a material misstatement when it exists. The risk of not detecting a material misstatement resulting from fraud is higher than for one resulting from error, as fraud may involve collusion, forgery, intentional omissions, misrepresentations, or the override of internal control. Misstatements are considered material if there is a substantial likelihood that, individually or in the aggregate, they would influence the judgment made by a reasonable user based on the financial statements.

In performing an audit in accordance with GAAS, *Government Auditing Standards* and audit requirements prescribed by the Division, we:

- exercise professional judgment and maintain professional skepticism throughout the audit.
- identify and assess the risks of material misstatement of the financial statements, whether due to fraud or error, and design and perform audit procedures responsive to those risks. Such procedures include examining, on a test basis, evidence regarding the amounts and disclosures in the financial statements.
- obtain an understanding of internal control relevant to the audit in order to design audit procedures that are appropriate in the circumstances, but not for the purpose of expressing an opinion on the effectiveness of the Borough's internal control. Accordingly, no such opinion is expressed.
- evaluate the appropriateness of accounting policies used and the reasonableness of significant accounting estimates made by management, as well as evaluate the overall presentation of the financial statements.
- conclude whether, in our judgment, there are conditions or events, considered in the aggregate, that raise substantial doubt about the Borough's ability to continue as a going concern for a reasonable period of time.

We are required to communicate with those charged with governance regarding, among other matters, the planned scope and timing of the audit, significant audit findings, and certain internal control–related matters that we identified during the audit.

### Supplementary Information

Our audit was conducted for the purpose of forming opinions on the financial statements that collectively comprise the Borough's regulatory financial statements. The supplementary information and data listed in the table of contents as required by the Division are presented for purposes of additional analysis and are not a required part of the basic financial statements.

Such information is the responsibility of management and was derived from and relates directly to the underlying accounting and other records used to prepare the basic financial statements. The information has been subjected to the auditing procedures applied in the audit of the basic financial statements and certain additional procedures, including comparing and reconciling such information directly to the underlying accounting and other records used to prepare the basic financial statements or to the basic financial statements themselves, and other additional procedures in accordance with auditing standards generally accepted in the United States of America. In our opinion, the supplemental information and data listed in the table of contents, as required by the Division are fairly stated, in all material respects, in relation to the regulatory financial statements as a whole.

### Other Reporting Required by Government Auditing Standards

In accordance with *Government Auditing Standards*, we have also issued our report dated June 6, 2024 on our consideration of the Borough's internal control over financial reporting and on our tests of its compliance with certain provisions of laws, regulations, contracts, and grant agreements and other matters. The purpose of that report is solely to describe the scope of our testing of internal control over financial reporting and compliance and the results of that testing, and not to provide an opinion on the effectiveness of the Borough's internal control over financial reporting or on compliance. That report is an integral part of an audit performed in accordance with *Government Auditing Standards* in considering Borough's internal control over financial reporting and compliance.

CERTIFIED PUBLIC ACCOUNTANTS

REGISTERED MUNICIPAL ACCOUNTANT NO. 439

June 6, 2024

308 East Broad Street, Westfield, New Jersey 07090-2122
Telephone 908-789-9300 Fax 908-789-8535
E-mail info@scnco.com

INDEPENDENT AUDITOR'S REPORT ON INTERNAL CONTROL OVER FINANCIAL REPORTING AND ON COMPLIANCE AND OTHER MATTERS BASED ON AN AUDIT OF FINANCIAL STATEMENTS PERFORMED IN ACCORDANCE WITH GOVERNMENT AUDITING STANDARDS

The Honorable Mayor and Members of the Borough Council Borough of Peapack and Gladstone County of Somerset Peapack, New Jersey 07977

We have audited, in accordance with the auditing standards generally accepted in the United States of America, the audit requirements prescribed by the Division of Local Government Services, Department of Community Affairs, State of New Jersey and the standards applicable to financial audits contained in *Government Auditing Standards* issued by the Comptroller General of the United States, the regulatory financial statements of the various individual funds and the account group of the Borough of Peapack and Gladstone, as of and for the year ended December 31, 2023, and the related notes to the financial statements, which collectively comprise the Borough's regulatory financial statements, and have issued our report thereon dated June 6, 2024. Our report disclosed that, as described in Note 1 to the financial statements, the Borough of Peapack and Gladstone prepares its financial statements on a basis of accounting prescribed by the Division of Local Government Services, Department of Community Affairs, State of New Jersey, that demonstrates compliance with a modified accrual basis and the budget laws of the State of New Jersey, which is a comprehensive basis of accounting other than U.S. generally accepted accounting principles.

### Internal Control Over Financial Reporting

In planning and performing our audit of the regulatory financial statements, we considered the Borough's control over financial reporting (internal control) as a basis for designing audit procedures that are appropriate in the circumstances for the purpose of expressing our opinions on the financial statements but not for the purpose of expressing an opinion on the effectiveness of the Borough's internal control. Accordingly, we do not express an opinion on the effectiveness of Borough's internal control.

A deficiency in internal control exists when the design or operation of a control does not allow management or employees, in the normal course of performing their assigned functions, to prevent, or detect and correct, misstatements on a timely basis. A material weakness is a deficiency, or a combination of deficiencies, in internal control, such that there is a reasonable possibility that a material misstatement of the Borough of Peapack and Gladstone's financial statements will not be prevented or detected and corrected on a timely basis. A significant deficiency is a deficiency, or a combination of deficiencies, in internal control that is less severe than a material weakness, yet important enough to merit attention by those charged with governance.

Our consideration of internal control was for the limited purpose described in the first paragraph of this section and was not designed to identify all deficiencies in internal control that might be material weaknesses or significant deficiencies. Given these limitations, during our audit we did not identify any deficiencies in internal control that we consider to be material weaknesses. However, material weaknesses may exist that have not been identified.

### **Compliance and Other Matters**

As part of obtaining reasonable assurance about whether the Borough's financial statements are free from material misstatement, we performed tests of its compliance with certain provisions of laws, regulations, contracts, and grant agreements, noncompliance with which could have a direct and material effect on the financial statements. However, providing an opinion on compliance with those provisions was not an objective of our audit, and accordingly, we do not express such an opinion. The results of our tests disclosed no instances of noncompliance or other matters that are required to be reported under *Government Auditing Standards*. However, there were immaterial instances of noncompliance which are discussed in Part II, General Comments and Recommendations section of the Audit Report.

### Purpose of This Report


The purpose of this report is solely to describe the scope of our testing of internal control and compliance and the results of that testing, and not to provide an opinion on the effectiveness of the Borough of Peapack and Gladstone's internal control or on compliance. This report is an integral part of an audit performed in accordance with *Government Auditing Standards* in considering the Borough of Peapack and Gladstone's internal control and compliance. Accordingly, this communication is not suitable for any other purpose.

CERTIFIED PUBLIC ACCOUNTANTS

REGISTERED MUNICIPAL ACCOUNTANT NO. 439

June 6, 2024

THIS PAGE INTENTIONALLY LEFT BLANK



### **CURRENT FUND**

### **BALANCE SHEETS - REGULATORY BASIS**

	REF.		BALANCE DECEMBER 31, 2023		BALANCE DECEMBER 31, 2022
<u>ASSETS</u>					
Current Fund:					
Cash	A-4	\$	4,372,142.07	\$	4,215,897.00
Cash - Change Funds	A-5	•	150.00	•	150.00
Cash- Petty Cash	A-6		125.00		
Due From State of New Jersey					
Senior Citizens Deductions	A-9		3,231.22		3,231.22
		\$_	4,375,648.29	\$_	4,219,278.22
Receivables and Other Assets with Full Reserves:					
Delinquent Property Taxes Receivable	A-8	\$	230,341.89	\$	199,824.79
Tax Title Liens	A-11		23,677.19	•	18,706.92
Property Acquired for Taxes at Assessed Valuation	A-10		139,900.00		139,900.00
Due from State of New Jersey- Marriage License Fees	A-27				
Interfunds Receivable	A-7		5,716.76		1,663.95
	Α	\$_	403,775.42	\$_	366,797.88
		\$	4,779,423.71	\$	4,586,076.10
		· <del></del>			
Grants:					
Grants Receivable	A-24	\$	58,086.68	\$	55,986.68
Interfunds	A-23	_	438,539.74	_	399,087.98
		\$	496,626.42	\$	455,074.66
		 \$	5,276,050.13	\$	5,041,150.76
		<b>~</b> =	3,270,000.10	Ψ=	5,5 11, 100.70

### **CURRENT FUND**

### BALANCE SHEETS - REGULATORY BASIS

	REF.		BALANCE DECEMBER 31, 2023		BALANCE DECEMBER 31, 2022
LIABILITIES, RESERVES AND FUND BALANCE					
Liabilities:					
Appropriation Reserves	A-3:A-13	\$	668,599.75	\$	663,834.24
Interfunds	A-7		438,539.74		636,634.46
Prepaid Taxes	A-15		133,831.97		117,779.91
Encumbrances/ Accounts Payable	A-18		236,327.34		275,263.87
Tax Overpayments	A-14		26,146.86		13,727.49
Regional School Taxes Payable	A-17		1,263.14		84,771.14
Reserve for Redemption of Outside Liens	A-19				24,047.17
Reserve for Master Plan	A-20		5,087.16		5,087.16
Reserve for Prepaid Revenue- Municipal Relief Aid	A-21	-	26,186.45		13,096.20
		\$	1,535,982.41	\$	1,834,241.64
Reserve for Receivables	Α		403,775.42		366,797.88
Fund Balance	A-1		2,839,665.88	_	2,385,036.58
		\$_	4,779,423.71	\$_	4,586,076.10
Grant Fund:					
Reserve for Grants Appropriated	A-25	\$	396,899.85	\$	169,928.98
Grants - Unappropriated	A-26		27,112.57		282,145.68
Encumbrances Payable	A-22		50,196.00		3,000.00
Interfunds	A-23		22,418.00		
		\$_	496,626.42	\$_	455,074.66
		\$_	5,276,050.13	\$_	5,041,150.76

### **CURRENT FUND**

### STATEMENTS OF OPERATIONS AND CHANGES IN FUND BALANCE - REGULATORY BASIS

REVENUE AND OTHER INCOME REALIZED	REF.	YEAR ENDED DECEMBER 31, 2023		YEAR ENDED DECEMBER 31, 2022
Fund Balance Utilized	A-1:A-2	' '	\$	1,750,000.00
Miscellaneous Revenue Anticipated	A-2	1,228,086.06		629,460.83
Receipts from Delinquent Taxes	A-2	199,815.90		188,416.17
Receipts from Current Taxes	A-2	14,624,500.17		14,394,366.60
Non-Budget Revenue	A-2	230,904.21		155,656.71
Other Credits to Income:				
Unexpended Balance of Appropriation Reserves	A-13	563,906.11		681,688.38
Grant Reserve Canceled				22,567.08
Reserve Canceled	A-7	25.00		
Other Receivables Canceled				465.00
Canceled Accounts Payable	A-18	300.00		
Interfunds and Other Receivables Returned				26,926.84
<u>Total Income</u>	\$	18,547,537.45	\$_	17,849,547.61
<u>EXPENDITURES</u>				
Budget and Emergency Appropriations:				
Municipal Purposes	A-3 \$	6,247,947.82	\$	5,850,686.21
County Taxes	A-16	3,086,043.34		3,030,214.02
Regional School Taxes	A-17	6,802,192.00		6,753,864.00
Municipal Open Space Taxes	A-2	247,659.18		238,033.42
Refund of Prior Year Revenue	A-4	5,013.00		8,004.45
Grants Receivable Canceled		,		22,947.08
Reserves Canceled				465.00
Interfunds and Other Receivables Advanced		4,052.81		
Total Expenditures	\$		\$	15,904,214.18
	•		Ť-	,,
Excess in Revenue	\$	2,154,629.30	\$	1,945,333.43
Fund Balance, January 1	Α	2,385,036,58		2,189,703.15
	\$		\$	4,135,036.58
Decreased by:	•	.,,.	•	, ,
Utilization as Anticipated Revenue	A-1:A-2	1,700,000.00		1,750,000.00
•				.,. 22,000.00
Balance, December 31	Α \$	2,839,665.88	\$_	2,385,036.58

### **CURRENT FUND**

### STATEMENT OF REVENUES - REGULATORY BASIS YEAR ENDED DECEMBER 31, 2023

			ANTICIPATED				EXCESS
	DEE		DUDGET		DE 41.1750		OR
	REF.		BUDGET		REALIZED		(DEFICIT)
Fund Balance Anticipated	A-1	\$	1,700,000.00	\$	1,700,000.00		
Miscellaneous Revenues:							
Licenses:							
Alcoholic Beverages	A-12	\$	12,500.00	\$	12,500.00	\$	
Fees and Permits:							
Other	A-2		27,400.00		43,682.25		16,282.25
Fines and Costs:	4.40						
Municipal Court	A-12		85,000.00		83,702.08		(1,297.92)
Interest and Cost on Taxes	A-12		45,000.00		44,776.28		(223.72)
Interest on Investments and Deposits	A-12		30,000.00		303,970.98		273,970.98
Municipal Relief Aid	A-12		13,096.20		13,096.20		
Energy Receipts Tax	A-12		252,794.00		252,794.40		0.40
Uniform Construction Code Fees	A-12		140,000.00		188,079.00		48,079.00
Recycling Tonnage Program	A-24		1,239.19		1,239.19		
Alcohol Education Rehabilitation Fund	A-24		701.00		701.00		
Body Armor Replacement Fund	A-24		2,035.90		2,035.90		
Clean Communities Program	A-24		7,584.54		7,584.54		
American Recovery Act- Rescue Truck	A-24		271,824.24		271,824.24		
Drive Sober or Get Pulled Over	A-24		700.00		700.00		
Somerset County Distracted Driving	A-24		1,400.00		1,400.00		
	A-1	\$	891,275.07	\$	1,228,086.06	\$_	336,810.99
Receipts from Delinquent Taxes	A-1:A-8	\$	100,000.00	\$	199,815.90	\$	99,815.90
Amount to be Raised by Taxes for Support							
of Municipal Budget:							
Local Tax for Municipal Purposes	A-2:A-8	\$	4,530,043.75	\$	5,458,605.65	\$	928,561.90
Budget Totals		\$	7,221,318.82	\$	8,586,507.61	\$	1,365,188.79
Non-Budget Revenues	A-2				230,904.21		230,904.21
		\$	7,221,318.82	\$	8,817,411.82	\$	1,596,093.00
		* =====	111	-	-,0,02	-	.,000,000.00
	<u> </u>	REF.	A-3				

### CURRENT FUND

### STATEMENT OF REVENUES - REGULATORY BASIS YEAR ENDED DECEMBER 31, 2023

ANALYSIS OF REALIZED REVENUES	REF.			
Allocation of Current Tax Collections: Revenue from Collections	A-1:A-8		\$	14,624,500.17
Allocated to: Regional School Taxes County Taxes Municipal Open Space Taxes	A-4:A-8 A-4:A-8 A-4:A-8 A-8	\$ 6,802,192.00 3,086,043.34 247,659.18		10,135,894.52
Support of Municipal Budget Appropriations			\$	4,488,605.65
Add: Appropriation Reserve for Uncollected Taxes	A-3			970,000.00
Amount for Support of Municipal Budget Appropriations	A-2		\$_	5,458,605.65
Fees and Permits - Other: Clerk Board of Health Registrar Fire Police Zoning Engineering Land Use Tax Assessor	A-12 A-12 A-12 A-12 A-12 A-12 A-12 A-12		\$	7,825.00 6,575.00 2,807.00 3,197.00 1,808.25 4,000.00 5,600.00 11,800.00 70.00
	A-2		\$_	43,682.25

### **CURRENT FUND**

### STATEMENT OF REVENUES - REGULATORY BASIS YEAR ENDED DECEMBER 31, 2023

### REF.

### ANALYSIS OF NON-BUDGET REVENUE

Miscellaneous Revenue Not Anticipated:		
Senior Citizens and Veterans Administration Fee		\$ 215.00
Miscellaneous		41,347.79
Clerk		255.00
FEMA- Hurricanre IDA		333.63
Police Outside Overtime Administrative Fees		101,702.50
Shared Court		24,592.09
LEA Rebates		8,486.08
Comcast TV		14,304.46
Verizon TV		23,060.19
PILOT- Luther School		3,000.00
Miscellaneous Taxes		8,966.47
	A-4	\$ 226,263.21
Add: Excess Animal Control Expenditures	A-7	 4,641.00
	A-1:A-2	\$ 230,904.21

### CURRENT FUND

# STATEMENT OF EXPENDITURES - REGULATORY BASIS YEAR ENDED DECEMBER 31, 2023

UNEXPENDED BALANCE CANCELED	780.18 \$ 25,517.04	7,535.49	5,002.61 17,792.68	19,340.00	225.63	270.00	2.05 3,092.20	59,657.16	4,427.32	1,500.00	157.79 5,059.78	9,634.30	8,899.38 51.91 64,317.15 150.16
EXPENDED RESERVED	\$ 25,		V							1,5	Ŋ		Ø
EX PAID OR CHARGED	\$ 79,319.82 80,482.96	15,500.00 7,564.51	135,697.39 30,207.32 80.982.00		61,774.37	00.086,09	39,697.95 6,307.80	62,842.84	13,572.68		9,812.21 10,340.22	13,725.70	105,204.90 38,948.09 410,682.85 15,849.84
APPROPRIATIONS BUDGET AFTER MODIFICATION	\$ 80,100.00 <b>\$</b>	15,500.00 15,100.00	140,700.00 48,000.00	19,340.00	62,000.00	61,250.00	39,700.00 9,400.00	122,500.00	18,000.00	1,500.00	9,970.00 15,400.00	23,360.00	114,104.28 39,000.00 475,000.00 16,000.00
APPROP <u>BUDGET</u>	\$ 80,100.00	15,500.00 15,100.00	140,700.00 48,000.00	19,340.00	62,000.00	61,250.00	39,700.00 9,400.00	122,500.00	18,000.00	1,500.00	9,970.00 15,400.00	23,360.00	114,104.28 39,000.00 475,000.00 16,000.00
OPERATIONS WITHIN "CAPS" GENERAL GOVERNMENT:	tion: is	Mayor and Council: Salaries and Wages Other Expenses	Municipal Clerk: Salaries and Wages Other Expenses Finand Administration:	Annual Audit: Other Expenses Committee Information Technology	Outputer Information Feature 99. Other Expenses Revenue Admistration	Other Expressions	Assessifient of faxes. Salaries and Wages Other Expenses	Legal services and Costs. Other Expenses Findinaering Services	Other Expenses Cultural Heritage:	Other Expenses Municipal Land Use Law (N.J.S.A.40:550-1) Land Use Board:	Salaries and Wages Other Expenses	Salaries and Wages	Insurance. General Liability Worker's Compensation Insurance Employee Group Health Health Benefit Waiver

### **CURRENT FUND**

# STATEMENT OF EXPENDITURES - REGULATORY BASIS YEAR ENDED DECEMBER 31, 2023

OPERATIONS WITHIN "CAPS" (Continued)

Other Expenses
Emergency Management Services:
Salaries and Wages

Salaries and Wages Police Department: PUBLIC SAFETY:

Other Expenses
Aid to Volunteer Ambulance Company:
Other Expenses
Fire Safety Official:

Salaries and Wages

Other Expenses

Salaries and Wages

Other Expenses

Fire Hydrant Services
PUBLIC WORKS:
Road Repair and Maintenance:
Salaries and Wages

Public Buildings and Grounds: Salaries and Wages

Other Expenses

Other Expenses Garbage and Trash Removal:

Other Expenses Shade Tree Commission:

UNEXPENDED	BALANCE CANCELED														
ED	RESERVED	33,150.20 \$ 718.72	8.33 5,640.35	3,500.00 7,465.53		2,022.11 1,280.00 74,574.56	16,189.23 12,580.72		13,800.83	19,336.54 16,914.53	6,522.82		8.56	599.20	6,813.16
EXPENDED	PAID OR <u>CHARGED</u>	942,889.80 \$ 69,681.28	1,591.67 1,189.65	157,344.47	00.000.00	9,877.89 1,695.00 17,425.44	167,210.77 135,669.28	4,540.00	126,199.17	230,633.46 161,935.47	47,477.18	1,280.00 30,316.00	8,916.44	6,300.80	36,286.84
		↔													
APPROPRIATIONS	BUDGET AFTER MODIFICATION	976,040.00 70,400.00	1,600.00 6,830.00	3,500.00 164,810.00	00'000'09	11,900.00 2,975.00 92,000.00	183,400.00 148,250.00	4,540.00	140,000.00	249,970.00 178,850.00	54,000.00	1,280.00 30,316.00	8,925.00	00.006,9	43,100.00
	BUDGET	976,040.00 \$ 70,400.00	1,600.00	3,500.00 164,810.00	00'000'09	11,900.00 2,975.00 92,000.00	183,400.00 148,250.00	4,540.00	140,000.00	249,970.00 178,850.00	54,000.00	1,280.00 30,316.00	8,925.00	6,900.00	43,100.00
l		₩													

The accompanying Notes to Financial Statements are an integral part of this statement.

Recreation Services and Programs: Salaries and Wages

PARKS AND RECREATION

Animal Control Services:

Other Expenses Other Expenses

Other Expenses Environmental Commission:

Salaries and Wages

Other Expenses HEALTH AND WELFARE Board of Health:

Vehicle Maintenance:

Other Expenses

### CURRENT FUND

STATEMENT OF EXPENDITURES - REGULATORY BASIS YEAR ENDED DECEMBER 31, 2023

UNEXPENDED BALANCE CANCELED	CANCELED																					
O RESERVED	NESERVED	9,233.63 \$	2,371.22	1,967,75	17,989.08	5,953.46	10,232.47		6,832.35	33,256.18	35,000.00	587,301.98 \$	2,000.00	589,301.98 \$	138,428.85	450,873.13		\$ 12,101.54		754.04	14,855.58 \$	604,157.56 \$
EXPENDED PAID OR CHARGED	כחאאטבוט	24,766.37 \$	21,628.78	5.532.25	10,010,92	50,046.54	69,767.53		84,477.65	2,543.82		3,776,800.30 \$		3,776,800.30 \$	1,768,001.15	2,008,799.15		63,006.67 \$ 147,898.46	271,225.00	1,245.96	483,376.09 \$	4,260,176.39 \$
TIONS BUDGET AFTER MODIFICATION	MODIFICATION	34,000.00 \$	24,000.00	7,500,00	28,000.00	56,000.00	80,000.00		91,310.00	35,800.00	35,000.00	4,364,102.28 \$	2,000.00	4,366,102.28 \$	1,906,430.00	2,459,672.28		63,006.67 <b>\$</b> 160,000.00	271,225.00	2,000.00	498,231.67 \$	4,864,333.95 \$
APPROPRIATIONS BUDGE	פטוספו	34,000.00 \$	24,000.00	7 500 00	28,000.00	56,000.00	80,000.00		91,310.00	35,800.00	35,000.00	4,364,102.28 \$	2,000.00	4,366,102.28	1,906,430.00	2,459,672.28		63,006.67 \$ 160,000.00	271,225.00	2,000.00	498,231.67 \$	4,864,333.95 \$
ı		€									I	₩	l	l φ		1		€		'	β	θ
ODEDATIONS WITHIN "CADS" (Continued)	OPERATIONS WITHIN CAPS (COntinued)	Electricity	Street Lighting	Water	Gas (Natural or Propane)	Gasoline	Waste Disposal Other Expenses	STATE UNIFORM CONSTRUCTION CODE: Construction Official:	Salaries and Wages	Other Expenses	ACCOMPLATED LEAVE COMPENSATION. Salaries and Wages	TOTAL OPERATIONS WITHIN "CAPS"	Contingent	TOTAL OPERATIONS INCLUDING CONTINGENT WITHIN "CAPS"	Salaries and Wages	Other Expenses	DEFERRED CHARGES AND STATUTORY  EXPENDITURES-MUNICIPAL WITHIN "CAPS" Statutory Expenditures: Contribution To:	Public Employment Retirement System of New Jersey Social Security System (O.A.S.I.)	Police & Firemen's Retirement System of New Jersey	Unemployment Compensation Insurance Defined Contribution Retirement Plan (DCRP)	TOTAL DEFERRED CHARGES AND STATUTORY  EXPENDITURES-MUNICIPAL WITHIN "CAPS"	TOTAL GENERAL APPROPRIATIONS FOR MUNICIPAL PURPOSES WITHIN "CAPS"

## CURRENT FUND

# STATEMENT OF EXPENDITURES - REGULATORY BASIS YEAR ENDED DECEMBER 31, 2023

		APPROPRIATIONS	RIATION	NS		EXPENDED	DED	UNEXPENDED
OPERATIONS EXCLUDED FROM "CAPS"		BUDGET	BUD	BUDGET AFTER MODIFICATION		PAID OR CHARGED	RESERVED	BALANCE CANCELED
Recycling Tax	↔	4,500.00	<del>6</del>	4,500.00	↔	2,437.32 \$	2,062.68 \$	
Lengin of Service Award (LOSAF) Fire Department First Aid Squad Shared Service Agreement:		32,000.00 15,000.00		32,000.00 15,000.00			32,000.00 15,000.00	
Municipal Court: Other Expenses - Contractual		148,000.00		148,000.00		132,620.49	15,379.51	
TOTAL OPERATIONS EXCLUDED FROM "CAPS"	₩	199,500.00	₩	199,500.00	₩	135,057.81	64,442.19 \$	
PUBLIC AND PRIVATE PROGRAMS OFFSET  BY REVENUES Clean Communities Program Somerset County Distracted Driving Grant Body Armor Replacement Fund Somerset County Drive Sober or Get Pulld Over Grant Alcohol Education and Rehabilitation Fund American Recovery Act- Rescue Truck Recycling Tonnage Grant	છ	7,584.54 (1,400.00 2,035.90 700.00 701.00 271,824.24 1,239.19	₩	7,584.54 1,400.00 2,035.90 700.00 701.00 271,824.24 1,239.19	₩	7,584.54 \$ 1,400.00 2,035.90 700.00 701.00 271,824.24 1,239.19	ω	
TOTAL PUBLIC AND PRIVATE PROGRAMS OFFSET BY REVENUES	₩	285,484.87	€	285,484.87	€	285,484.87 \$	Н	
TOTAL OPERATIONS - EXCLUDED FROM "CAPS"	₩	484,984.87	€	484,984.87	€	420,542.68 \$	64,442.19 \$	
CAPITAL IMPROVEMENTS-EXCLUDED FROM "CAPS" Capital Improvement Fund	₩	500,000.00	€	500,000.00	€	\$ 00.000,005	φ 	
TOTAL CAPITAL IMPROVEMENTS- EXCLUDED FROM "CAPS"		200,000,00	€9	500,000.00	₩	\$ 00.000,000	<del>-</del>	
MUNICIPAL DEBT SERVICE-EXCLUDED FROM "CAPS" Payment of Bond Principal Interest on Bonds	₩	372,000.00	€	372,000.00 30,000.00	₩	370,150.00 \$ 28,479.00	φ	1,850.00
TOTAL MUNICIPAL DEBT SERVICE- EXCLUDED FROM "CAPS"	φ	402,000.00	€	402,000.00	₩	398,629.00 \$	<i>•</i>	3,371.00
TOTAL GENERAL APPROPRIATIONS FOR MUNICIPAL PURPOSES EXCLUDED FROM "CAPS"	φ	1,386,984.87	€	1,386,984.87	₩	1,319,171.68 \$	64,442.19 \$	3,371.00


## CURRENT FUND

STATEMENT OF EXPENDITURES - REGULATORY BASIS <u>YEAR ENDED DECEMBER 31, 2023</u>

YEAK ENDE

		APPROPRIATIONS	IATIONS	EXPE	EXPENDED	UNEXPENDED
			BUDGET AFTER	PAID OR		BALANCE
OPERATIONS EXCLUDED FROM "CAPS" (Continued)		BUDGET	MODIFICATION	CHARGED	RESERVED	CANCELED
SUB-TOTAL GENERAL APPROPRIATIONS RESERVE FOR UNCOLLECTED TAXES		6,251,318.82 \$70,000.00	6,251,318.82 970,000.00	\$ 5,579,348.07	\$ 668,599.75	\$ 3,371.00
TOTAL GENERAL APPROPRIATIONS	я У	7,221,318.82	7,221,318.82	\$ 6,549,348.07	\$ 668,599.75 \$	3,371.00
	REF	A-2	A-3	A-1	A:A-1	
Reserve for Uncollected Taxes	A-2			\$ 970,000.00		
Reserve for Grants Appropriated	A-25			285,484.87		
Disbursements	A-4			5,058,026.86		
Encumbrances Payable	A-18			235,836.34		
				\$ 6,549,348.07		


The accompanying Notes to Financial Statements are an integral part of this statement.



### TRUST FUND

### BALANCE SHEETS - REGULATORY BASIS

<u>ASSETS</u>	<u>REF.</u>	BALANCE BALANCE DECEMBER DECEMBER 31, 2023 31, 2022
Animal Control Fund: Cash	B:B-1	\$13,200.40 \$10,544.40
Other Funds: Cash Due Current Fund	B:B-1 B-2 B	\$ 3,584,166.66 \$ 3,412,554.25 237,546.48 \$ 3,584,166.66 \$ 3,650,100.73 \$ 3,597,367.06 \$ 3,660,645.13
LIABILITIES, RESERVES AND FUND BALANCE		
Animal Control Fund: Due Current Fund Due State of New Jersey Reserve for Animal Control Expenditures	B-2 B-5 B-4 B	\$ 4,641.00 \$ 1,653.20 3.00 8,556.40 \$ 8,891.20 \$ 13,200.40 \$ 10,544.40
Other Funds: Due Current Fund Reserves For: Accounts Payable Various Trust Deposits Recreation Deposits Open Space Deposits State Unemployment Insurance Payroll Deductions Payable Flex Spending Payable Police Forfeited Funds Fire Prevention Housing Rehabilitation- Council on Affordable Housing Developers Escrow	B-2 B-16 B-3 B-6 B-7 B-8 B-9 B-10 B-11 B-12 B-13 B-15 B	\$ 1,075.76 \$  257,952.36
		\$ 3,597,367.06 \$ 3,660,645.13



### **GENERAL CAPITAL FUND**

### **BALANCE SHEETS - REGULATORY BASIS**

	REF.		BALANCE DECEMBER 31, 2023		BALANCE DECEMBER 31, 2022
<u>ASSETS</u>					
Cash	C-2:C-3	\$	1,223,318.06	\$	1,206,925.86
Deferred Charges to Future Taxation: Funded	C-4		1,717,000.00		2,210.000.00
Unfunded	C-5		238,000.00		238,000.00
Due Grant Fund	C-12		22,418.00		100 150 75
Grants Receivable	C-7		144,032.75		166,450.75
		\$_	3,344,768.81	\$_	3,821,376.61
LIABILITIES, RESERVES AND FUND BALANCE					
Serial Bonds Payable	C-10	\$	1,717,000.00	\$	2,210,000.00
Due Current Fund	C-11				10.75
Capital Improvement Fund	C-6:C-9		72,601.08		91,107.08
Improvement Authorizations: Funded	C-9		743,216.95		522,889.12
Unfunded	C-9 C-5:C-9		207,333.06		207,333.06
Contracts Payable	C-8		570,219.97		755.638.85
Fund Balance	C-1		34,397.75		34,397.75
		\$	3,344,768.81	\$	3,821,376.61
		<b>~</b> =	-1-:1:	: '=	

### **GENERAL CAPITAL FUND**

### STATEMENT OF FUND BALANCE - REGULATORY BASIS


REF.

Balance, December 31, 2022 and December 31, 2023

С

34,397.75

THIS PAGE INTENTIONALLY LEFT BLANK



### SEWER UTILITY FUND

### BALANCE SHEETS - REGULATORY BASIS

	REF.		BALANCE DECEMBER 31, 2023		BALANCE DECEMBER 31, 2022
<u>ASSETS</u>					
OPERATING FUND: Cash Due Sewer Utility Capital Fund	D-5 D-11	\$	631,996.47	\$	994,204.06 6.04
		\$_	631,996.47	\$_	994,210.10
Receivables with Full Reserves:					
Sewer Charges Receivable	D-7	\$_	60,048.43	\$_	66,808.42
	D	\$_	60,048.43	\$_	66,808.42
TOTAL OPERATING FUND	D	\$_	692,044.90	\$_	1,061,018.52
CAPITAL FUND - REGULAR: Cash Due Sewer Operating Fund Fixed Capital Fixed Capital Authorized and Uncompleted Deferred Charges- Expenditure without an Ordinance	D-5:D-6 D-12 D-19 D-18 D-22	\$	776,775.78 16,267.50 8,384,348.85 338,000.00	\$	749,038.82 8,384,348.85 338,000.00 16,267.50
TOTAL CAPITAL FUND	D	\$_	9,515,392.13	. \$_	9,487,655.17
	D	\$	10,207,437.03	\$_	10,548,673.69

### SEWER UTILITY FUND

### **BALANCE SHEETS - REGULATORY BASIS**

	REF.		BALANCE DECEMBER 31, 2023		BALANCE DECEMBER 31, 2022
LIABILITIES, RESERVES AND FUND BALANCE					
OPERATING FUND:					
Liabilities:					
Due Sewer Capital Fund	D-11	\$	16,267.50	\$	
Appropriation Reserves	D-4:D-15	•	131,823.12	•	144,778.67
Encumbrances Payable	D-14		39,178.28		36,897.06
Sewer Overpayments	D-8		3,504.42		2,675.58
		\$ _	190,773.32	\$	184,351.31
Reserve for Receivables	D		60,048.43		66,808.42
Fund Balance	D-1	_	441,223.15	_	809,858.79
TOTAL OPERATING FUND	D	\$_	692,044.90	\$_	1,061,018.52
CAPITAL FUND - REGULAR:					
Liabilities:					
Due Sewer Utility Operating Fund	D-12	\$		\$	6.04
Capital Improvement Fund	D-16		666,618.27		665,168.27
Improvement Authorizations:					
Funded	D-10		12,861.13		12,861.13
Contracts Payable	D-13		30,450.00		4,157.00
Reserve for Various Expenditures	D-17		63,359.57		63,359.57
Reserve for Amortization	D-21		8,384,348.85		8,384,348.85
Deferred Reserve for Amortization	D-20	_	338,000.00		338,000.00
		\$	9,495,637.82	\$	9,467,900.86
Fund Balance	D-2	_	19,754.31	_	19,754.31
TOTAL CAPITAL FUND	D	\$_	9,515,392.13	\$_	9,487,655.17
	D	\$_	10,207,437.03	\$_	10,548,673.69

### SEWER UTILITY FUND

### STATEMENTS OF OPERATIONS AND CHANGES IN FUND BALANCE - REGULATORY BASIS

	REF.		BALANCE DECEMBER 31, 2023		BALANCE DECEMBER 31, 2022
REVENUE AND OTHER INCOME REALIZED					
Fund Balance Sewer Use Charges Miscellaneous Revenue Anticipated Other Credits to Income:	D-1:D-3 D-3 D-3:D-5	\$	380,000.00 1,034,806.46 39,008.17	\$	340,000.00 1,145,910.80 13,677.85
Unexpended Balance of Appropriation Reserves	D-15	_	87,610.56	_	4,659.50
TOTAL INCOME		\$_	1,541,425.19	\$_	1,504,248.15
<u>EXPENDITURES</u>					
Operating Capital Improvements Deferred Charges and Statutory Expenditures Refund of Prior Year Revenue	D-4 D-4 D-4 D-5	\$	1,428,290.00 40,000.00 61,770.83	\$	1,401,170.00 46,927.00 2,815.50
TOTAL EXPENDITURES		\$_	1,530,060.83	\$_	1,450,912.50
Excess in Revenue		\$	11,364.36	\$	53,335.65
Balance, January 1	D	\$	809,858.79 821,223.15	· \$-	1,096,523.14 1,149,858.79
Decreased by: Utilization by Sewer Operating Budget	D-1	_	380,000.00		340,000.00
Fund Balance, December 31	D	\$_	441,223.15	\$_	809,858.79

# SEWER UTILITY CAPITAL FUND

## STATEMENT OF FUND BALANCE-REGULATORY BASIS

REF.

Balance, December 31, 2022 and December 31, 2023

D

19,754.31

## SEWER UTILITY FUND

# STATEMENT OF REVENUES - REGULATORY BASIS

# YEAR ENDED DECEMBER 31, 2023

	REF.		ANTICIPATED		REALIZED		EXCESS OR (DEFICIT)
Fund Balance Sewer Use Charges Miscellaneous	D-1 D-1:D-7 D-1:D-5	\$	380,000.00 1,137,310.83 12,750.00	\$ - —	380,000.00 1,034,806.46 39,008.17	\$	(102,504.37) 26,258.17
BUDGET TOTALS		\$_	1,530,060.83	\$_	1,453,814.63	\$_	(76,246.20)
ANALYSIS OF MISCELLANEOUS REVENUE:							
Miscellaneous: Interest on Sewer Charges Interest on Investments and Deposits Miscellaneous				\$	4,438.76 33,556.61 1,012.80		
	D-1:D-3:D-5			\$_	39,008.17		


## SEWER UTILITY FUND

## STATEMENT OF EXPENDITURES - REGULATORY BASIS

## YEAR ENDED DECEMBER 31, 2023

			APPRO	IATIONS	EXPENDED				
OPERATING:			BUDGET		BUDGET AFTER MODIFICATION		PAID OR CHARGED		RESERVED
Salaries and Wages Other Expenses		\$_	182,870.00 1,245,420.00	\$	182,870.00 1,245,420.00	\$_	167,712.03 1,130,550.10	\$ -	15,157.97 114,869.90
TOTAL OPERATING		\$_	1,428,290.00	\$	1,428,290.00	\$_	1,298,262.13	\$_	130,027.87
CAPITAL IMPROVEMENTS: Capital Improvement Fund		\$_	40,000.00	\$	40,000.00	\$_	40,000.00	\$_	
TOTAL CAPITAL IMPROVEMENTS		\$_	40,000.00	\$	40,000.00	\$_	40,000.00	\$_	
DEFERRED CHARGES: Expenditure without an Ordinance		\$_	16,267.50	\$	16,267.50	\$_	16,267.50	\$_	
TOTAL DEFERRED CHARGES		\$_	16,267.50	\$	16,267.50	\$_	16,267.50	\$_	
STATUTORY EXPENDITURES: Statutory Expenditures:									
Public Employees Retirement System Social Security		\$_	31,503.33 14,000.00	\$	31,503.33 14,000.00	\$_	31,503.33 12,204.75	\$ -	1,795.25
TOTAL STATUTORY EXPENDITURES		\$_	45,503.33	. \$	45,503.33	\$_	43,708.08	\$_	1,795.25
		\$_	1,530,060.83	\$	1,530,060.83	\$_	1,398,237.71	\$ _	131,823.12
	REF.				D-3		D-1		D:D-1
Disbursements Encumbrances Payable	D-5 D-14					\$ 	1,366,792.40 39,178.28 1,405,970.68		
Less: Refunds	D-5					- \$_	7,732.97 1,398,237.71		

THIS PAGE INTENTIONALLY LEFT BLANK



## PUBLIC ASSISTANCE FUND

# BALANCE SHEETS - REGULATORY BASIS


	REF.	BALANCE DECEMBER 31, 2023		BALANCE DECEMBER 31, 2022
<u>ASSETS</u> Cash	E-1	\$ 3,560.65	\$_	3,446.91
LIABILITIES, RESERVES AND FUND BALANCE				
Reserve for Public Assistance		\$ 3,560.65	\$_	3,446.91



## STATEMENT OF GENERAL FIXED ASSETS

## **BALANCE SHEETS - REGULATORY BASIS**

	BALANCE DECEMBER 31, 2023	BALANCE DECEMBER 31, 2022
FIXED ASSETS Land and Improvements Buildings Machinery and Equipment	\$ 5,630,235.00 1,347,855.00 5,008,964.72	\$ 5,630,235.00 1,347,855.00 4,893,972.59
TOTAL FIXED ASSETS	\$ 11,987,054.72	\$ 11,872,062.59
RESERVE Investments in General Fixed Assets	\$ 11,987,054.72	\$ 11,872,062.59



## NOTES TO FINANCIAL STATEMENTS YEAR ENDED DECEMBER 31, 2023 AND 2022

## NOTE 1: SUMMARY OF SIGNIFICANT ACCOUNTING POLICIES

## A. Reporting Entity

The Borough (Borough) of Peapack and Gladstone is an instrumentality of the State of New Jersey, established to function as a municipality. The Borough Council consists of elected officials and is responsible for the fiscal control of the Borough.

As defined by GAAP established by the GASB, the financial reporting entity consists of the primary government, as well as component units, which are legally separate organizations for which elected officials of the primary government are financially accountable. The Borough financially accountable for an organization if the Borough appoints a voting majority of the organization's governing board and (1) the Borough is able to significantly influence the programs or services performed or provided by the organizations; or (2) the Borough is legally entitled to or can otherwise access the organization's resources; the Borough is legally obligated or has otherwise assumed the responsibility to finance the deficits of, or provide financial support to, the organization; or the Borough is obligated for the debt of the organization. Except as noted below, the financial statements of the Borough include every board, body, officer or commission supported and maintained wholly or in part by funds appropriated by the Borough , as required by N.J.S.A. 40A:5-5. Accordingly, the financial statements of the Borough do not include the operations of the local school district, first aid organization, volunteer fire organization or library, inasmuch as their activities are administered by a separate board.

## B. Description of Funds

The Governmental Accounting Standards Board (GASB) is the accepted standard-setting body for establishing governmental accounting and financial reporting principles. GASB codification establishes the presentation of basic financial statements into three fund types. The accounting policies of the Borough of Peapack and Gladstone conform to the accounting principles applicable to municipalities which have been prescribed by the Division of Local Government Services. Department of Community Affairs, State of New Jersey. Such principles and practices are designed primarily for determining compliance with legal provisions and budgetary restrictions and as a means of reporting on the stewardship of public officials with respect to public funds. Under this method of accounting, the financial transactions and accounts of the Borough of Peapack and Gladstone are organized on the basis of funds and an account group which is different from the fund structure required by GAAP. A fund or account group is an accounting entity with a separate set of self-balancing accounts established to record the financial position and results of operation of a specific governmental activity. As required by the Division of Local Government Services, the Borough accounts for its financial transactions through the following individual funds and account group:

<u>Current Fund</u> – resources and expenditures for governmental operations of a general nature, including federal and state grant funds.

<u>Trust Fund</u> – receipts, custodianship and disbursements of funds in accordance with the purpose of which each reserve was created.

<u>General Capital Fund</u> – receipt and disbursement of funds for the acquisition of general capital facilities, other than those acquired in the Current Fund.

<u>Sewer Operating and Capital Funds</u> – account for the operations and acquisition of capital facilities of the municipally-owned sewer utility.

<u>Public Assistance Fund</u> – Receipts and disbursement of funds that provide assistance to certain residents of the Borough pursuant to Title 44 of New Jersey statutes. The operations of the State funded welfare program were transferred to the County of Somerset in a prior year.

<u>General Fixed Assets Account Group</u> – utilized to account for property, land, buildings and equipment that have been acquired by other governmental funds.

## C. Basis of Accounting

The accounting principles and practices prescribed for municipalities by the State of New Jersey differ in certain respects from generally accepted accounting principles applicable to local governmental units. The more significant accounting policies and differences in the State of New Jersey are as follows:

A modified accrual basis of accounting is followed with minor exceptions.

Revenues - are recorded when received in cash except for certain amounts which are due from other governmental units. Federal and state grants are realized as revenue when anticipated in the Borough 's budget. Receivables for property taxes are recorded with offsetting reserves on the balance sheet of the Borough 's Current Fund; accordingly, such amounts are not recorded as revenue until collected. Other amounts that are due the Borough which are susceptible to accrual are also recorded as receivables with offsetting reserves and recorded as revenue when received. GAAP requires revenues to be recognized in the accounting period when they become susceptible to accrual, reduced by an allowance for doubtful accounts.

<u>Expenditures</u> - are recorded on the "budgetary" basis of accounting. Generally, expenditures are recorded when an amount is encumbered for goods or services through the issuance of a purchase order in conjunction with the Encumbrance Accounting System.

Outstanding encumbrances at December 31 are reported as a cash liability in the financial statements and constitute part of the Borough 's statutory Appropriation Reserve balance. Appropriation reserves covering unexpended appropriation balances are automatically created at December 31st of each year and recorded as liabilities except for amounts which may be canceled by the governing body. Appropriation reserves are available, until lapsed at the close of the succeeding year, to meet specific claims, commitments, or contracts incurred during the preceding fiscal year. Lapsed appropriation reserves are recorded as income. Appropriations for principal payments on outstanding general capital and utility bonds and notes are provided on the cash basis; interest on general capital indebtedness is on the cash basis, whereas interest on utility indebtedness is on the accrual basis.

## C. Basis of Accounting (Continued)

<u>Encumbrances</u> - Contractual orders at December 31 are reported as expenditures through the establishment of encumbrances payable. Under GAAP, encumbrances outstanding at year end are reported as reservations of fund balance because they do not constitute expenditures or liabilities.

<u>Foreclosed Property</u> - is recorded in the Current Fund at the assessed valuation when such property was acquired and is fully reserved. GAAP requires such property to be recorded in the General Fixed Assets Account Group at its market value.

<u>Sale of Municipal Assets</u> - The proceeds from the sale of municipal assets can be held in a reserve until anticipated as a revenue in a future budget. GAAP requires such proceeds to be recorded as a revenue in the year of sale.

<u>Interfunds</u> - interfund receivables in the Current Fund are recorded with offsetting reserves which are created by charges to operations. Income is recognized in the year the receivables are liquidated. Interfund receivables in the other funds are not offset by reserves. GAAP does not require the establishment of an offsetting reserve.

General Fixed Assets - N.J.A.C. 5:30-5.6, Accounting for Governmental Fixed Assets, which differs in certain respects from generally accepted accounting principles, requires the inclusion of a statement of general fixed assets of the Borough as part of its basic financial statements. General fixed assets are defined as nonexpendable personal property having a physical existence, a useful life of more than one year and an acquisition cost of \$5,000.00 or more per unit.

Public domain ("infrastructure") general fixed assets consisting of certain improvements other than buildings, such as roads, bridges, curbs and gutters, streets and sidewalks and drainage systems are not capitalized. No depreciation has been provided on general fixed assets or reported in the financial statements.

The Borough has developed a fixed assets accounting and reporting system based on an inspection and valuation prepared by an independent appraisal firm. Fixed assets are valued at historical cost or estimated historical cost if actual historical cost is not available. Land is stated at the assessed value contained in the Borough 's most recent property revaluation. Buildings are stated at the most recent insurance replacement value. General Fixed Assets that have been acquired and are utilized in a governmental fund operation are accounted for in the General Fixed Assets Account Group rather than in a governmental fund.

## C. Basis of Accounting (Continued)

## **General Fixed Assets (Continued)**

Expenditures for construction in progress are recorded in the Capital Funds until such time as the construction is completed and put into operation.

Fixed assets acquired through grants in aid or contributed capital have not been accounted for separately.

<u>Inventories of Supplies</u> - The cost of inventories of supplies for all funds are recorded as expenditures at the time individual items are purchased. The cost of inventories is not included on the various balance sheets. GAAP requires the cost of inventories to be reported as a current asset and equally offset by a fund balance reserve.

# Fixed Capital - Sewer Utility

Accounting for utility fund "fixed capital" remains unchanged under the requirements of N.J.A.C. 5:30-5.6.

Property and equipment purchased by the Sewer Utility Fund are recorded in the capital account at cost and are adjusted for disposition and abandonment. The amounts shown do not purport to represent reproduction costs or current value. The fixed capital reported is as taken from the municipal records and does not necessarily reflect the true condition of such fixed capital. Contributions in aid of construction are not capitalized. The balance in the Reserve for Amortization account in the utility capital fund represent charges to operations for the cost of acquisitions of property, equipment and improvements. The utility does not record depreciation on fixed assets.

## C. Basis of Accounting (Continued)

## Accounting and Financial Reporting for Pensions

Under the provisions of Governmental Accounting Standards Board (GASB) Statement No. 68 "Accounting and Financial Reporting for Pensions" and GASB Statement No. 71, "Pension Transition for Contributions Made Subsequent to the Measurement Date" (an amendment of GASB Statement No. 68), local government employers (or non-employer contributing entity in a special funding situation) are required to recognize a net pension liability measured as of a date (the measurement date) no earlier than the end of its prior fiscal year. If a state or local government employer or non-employer contributing entity makes a contribution to a defined benefit pension plan between the measurement date of the reported net pension liability and the end of the government's reporting period, Statement 68 requires that the government recognize its contribution as a deferred outflow of resources.

In addition, Statement 68 requires recognition of deferred outflows of resources and deferred inflows of resources for changes in the net pension liability of a state or local government employer or non-employer contributing entity that arise from other types of events.

Under GAAP, municipalities are required to recognize their proportionate share of net pension liability, deferred outflows of resources, deferred inflows of resources on the Statement of Net Position and the proportionate share of the pension related expense on the Statement of Activities.

New Jersey's municipalities and counties do not follow GAAP accounting principles and, as such, do not follow GASB requirements with respect to recording the net pension liability as a liability on their balance sheets. However, N.J.A.C. 5:30 6.1(c)(2) requires municipalities to disclose GASB 68 information in the Notes to the Financial Statements. The disclosure must meet the requirements of GASB 68.

The New Jersey Division of Local Government Services issued Local Finance Notice 2023-10 which allows local units to disclose the most recently available information as it relates to the New Jersey Division of Pensions & Benefits' reporting on GASB 68. As of the date of this report the information for the period ended June 30, 2023 was not available, therefore the information dated June 30, 2022 is disclosed

## C. Basis of Accounting (Continued)

Accounting and Financial Reporting for Postemployment Benefits Other Than Pensions (OPEB)

The Governmental Accounting Standards Board (GASB) has issued Statement no. 75, "Accounting and Financial Reporting for Postemployment Benefits Other Than Pensions". This statement establishes standards for measuring and recognizing liabilities, deferred outflows and inflows of resources, and expenses for postemployment benefits other than pensions. The statement does not alter the amount of funds that must be budgeted for OPEB payment under existing state law.

Under GAAP, municipalities are required to recognize the OPEB liability in Statements of Revenues, Expenses, Changes in Net Position (balance sheets) and Notes to the Financial Statements in accordance with GASB 75. The liability required to be displayed by GASB 75 is displayed as a separate line item in the Unrestricted Net Position area of the balance sheet.

New Jersey's municipalities and counties do not follow GAAP accounting principles and, as such, do not follow GASB requirements with respect to recording the OPEB liability as a liability on their balance sheets. However, N.J.A.C. 5:30 6.1(c) (2) requires municipalities to disclose GASB 75 information in the Notes to the Financial Statements. The disclosure must meet the requirements of GASB 75.

the New Jersey Division of Local Government Services issued Local Finance Notice 2023-10 which allows local units to disclose the most recently available information as it relates to the New Jersey Division of Pensions & Benefits' reporting on GASB 75. As of the date of this report the information for the period ended June 30, 2023 was not available, therefore the information dated June 30, 2022 is disclosed.

### D. Basic Financial Statements

The GASB codification also defines the financial statements of a governmental unit to be presented in the general-purpose financial statements to be in accordance with GAAP. The Borough presents the financial statements listed in the table of contents of the "Requirements of Audit and Accounting Revision of 1987" as prescribed by the Division of Local Government Services, Department of Community Affairs, State of New Jersey and which differ from the financial statements required by GAAP.

### NOTE 2: CASH AND CASH EQUIVALENTS

The Borough considers petty cash, change funds, cash in banks and certificates of deposit as cash and cash equivalents.

## A. Deposits

Change &

New Jersey statutes permit the deposit of public funds in institutions which are located in New Jersey and which meet the requirements of the Governmental Unit Deposit Protection Act (GUDPA) or the State of New Jersey Cash Management Fund. GUDPA requires a bank that accepts public funds to be a public depository. A public depository is defined as a state bank, a national bank, or a savings bank, which is located in the State of New Jersey, the deposits of which are insured by the Federal Deposit Insurance Corporation. The statutes also require public depositories to maintain collateral for deposits of public funds that exceed certain insurance limits. All collateral must be deposited with the Federal Reserve Bank or a banking institution that is a member of the Federal Reserve System and has capital funds of not less than \$25,000,000.00.

The Borough of Peapack and Gladstone had the following cash and cash equivalents at December 31, 2023:

	Petty Cash <u>Funds</u>	Cash in <u>Bank</u>	Additions	<u>Deletions</u>	Reconciled <u>Balance</u>
Cuurent Fund	\$275.00	\$4,695,297.71	\$2,123.40	\$325,279.04	\$4,372,417.07
Animal Contol Fund		13,256.74		56.34	13,200.40
Trust Other Fund		3,327,013.67	\$260,599.19	3,446.20	3,584,166.66
General Capital Fund		1,235,656.67		12,338.61	1,223,318.06
Sewer Operating Fund		659,032.87	1,306.57	28,342.97	631,996.47
Sewer Capital Fund		776,775.78			776,775.78
Public Assistance Fund		3,560.65			3,560.65
	\$275.00	\$10,710,594.09	\$264,029.16	\$369,463.16	\$10,605,435.09

Custodial Credit Risk - Deposits - Custodial credit risk is the risk that in the event of a bank failure, the deposits may not be returned. The Borough does not have a specific deposit policy for custodial credit risk other than those policies that adhere to the requirements of statute. As of December 31, 2023, based upon the coverage provided by FDIC and NJ GUDPA, no amount of the bank balance was exposed to custodial credit risk. Of the cash on balance in the bank \$250,00.00 was covered by Federal Depository Insurance and \$7,307,178.84 was covered by NJ GUDPA and \$3,153,415.25 is invested in New Jersey Cash Management and is uninsured and uncollaterized. The Borough has no foreign currency risk exposure.

## NOTE 2: CASH AND CASH EQUIVALENTS (CONTINUED)

#### B. Investments

The purchase of investments by the Borough is strictly limited by the express authority of the New Jersey Local Fiscal Affairs Law, N.J.S.A. 40A:5-15.1. Permitted investments include any of the following type of securities:

- 1. Bonds or other obligations of the United States of America or obligations guaranteed by the United States of America;
- 2. Government money market mutual funds which are purchased from an investment company or investment trust which is registered with the Securities and Exchange Commission under the "Investment Company Act of 1940," 15 U.S.C. 80a-1 et seq., and operated in accordance with 17 C.F.R. § 270.2a-7 and which portfolio is limited to U.S. Government securities that meet the definition of an eligible security pursuant to 17 C.F.R. § 270.2a-7 and repurchase agreements that are collateralized by such U.S. Government securities in which direct investment may be made pursuant to paragraphs (1) and (3) of N.J.S.A. 5-15.1. These funds are also required to be rated by a nationally recognized statistical rating organization.
- 3. Any obligation that a federal agency or a federal instrumentality has issued in accordance with an act of Congress, which security has a maturity date not greater than 397 days from the date of purchase, provided that such obligation bears a fixed rate of interest not dependent on any index or other external factor;
- 4. Bonds or other obligations of the Local Unit or bonds or other obligations of school districts of which the Local Unit is a part or within which the school district is located.
- Bonds or other obligations, having a maturity date not more than 397 days from date of purchase, approved by the Division of Local Government Services of the Department of Community Affairs for investment by Local Units;
- 6. Local government investment pools that are fully invested in U.S. Government securities that meet the definition of eligible security pursuant to 17 C.F.R. § 270a-7 and repurchase agreements that are collateralized by such U.S. Government securities in which direct investment may be made pursuant to paragraphs (1) and (3) of N.J.S.A. 5-15.1. This type of investment is also required to be rated in the highest category by a nationally recognized statistical rating organization.
- 7. Deposits with the State of New Jersey Cash Management Fund established pursuant to section 1 of P.L. 1977, c.281 (C. 52:18A-90.4); or

## NOTE 2: CASH AND CASH EQUIVALENTS (CONTINUED)

- 8. Agreements for the repurchase of fully collateralized securities if:
  - a. the underlying securities are permitted investments pursuant to paragraphs (1) and (3) of this subsection;
  - b. the custody of collateral is transferred to a third party;
  - c. the maturity of the agreement is not more than 30 days;
  - d. the underlying securities are purchased through a public depository as defined in section 1 of P.L. 1970, c.236 (C. 17:19-41); and
  - e. a master repurchase agreement providing for the custody and security of collateral is executed.

The Borough of Peapack and Gladstone's investment activities during the year were in accordance with the above New Jersey Statute.

As of December 31, 2023, the Borough has \$3,153,415.25 on deposit with the New Jersey Cash Management Fund. Based upon the limitations set forth by New Jersey Statutes 40A:5-15.1 and existing investment practices, the Borough is generally not exposed to credit risks, custodial credit risks, concentration of credit risks and interest rate risk for its investments nor is it exposed to foreign currency risk for its deposits and investments.

### NOTE 3: LONG-TERM DEBT

The Local Bond Law, Chapter 40A:2, governs the issuance of bonds to finance general municipal capital expenditures. All bonds are retired in annual installments within the statutory period of usefulness. All bonds issued by the Borough are general obligation bonds, backed by the full faith and credit of the Borough. Bond Anticipation Notes, which are issued to temporarily finance capital projects, shall mature and be paid off within ten years or financed by the issuance of bonds.

# NOTE 3: LONG-TERM DEBT (CONTINUED)

Net Debt

Remaining Borrowing Power

## SUMMARY OF STATUTORY DEBT CONDITION ANNUAL DEBT STATEMENT

The summarized statement of debt condition which follows is prepared in accordance with the required method of setting up the Annual Debt Statement and indicates a statutory net debt of 0.241%.

		Gross Debt		<u>Deductions</u>	Net Debt
Regional School District Debt General Debt	\$_	2,942,276.51 1,955,000.00	\$ -	2,942,276.51	\$ 1,955,000.00
	\$_	4,897,276.51	. \$ _	2,942,276.51	\$ 1,955,000.00

Net debt of \$1,955,000.00 divided by equalized valuation basis per N.J.S. 40A:2-2, as amended, of \$812,265,867.33 equals 0.241%.

### SUMMARY OF MUNICIPAL DEBT

1,955,000.00

26,474,305.36

		YEAR 2023		YEAR 2022		YEAR 2021		
Issued: General: Bonds, Notes and Loans	\$_	1,717,000.00	\$_	2,210,000.00	\$_	2,691,000.00		
Net Debt Issued	\$_	1,717,000.00	\$_	2,210,000.00	\$_	2,691,000.00		
Authorized But Not Issued: General: Bonds and Notes	\$	238.000.00	\$	238,000.00	\$	238.000.00		
Total Authorized But Not Issued	↓_ \$	238,000.00	* <b>-</b> \$	238,000.00	* <b>-</b> \$	238,000.00		
Net Bonds and Notes Issued and Authorized But Not Issued	\$_	1,955,000.00	\$_	2,448,000.00	\$_	2,929,000.00		
BORROWING POWER UNDER N.J.S. 40A:2-6 AS AMENDED								
Equalized Valuation Basis*	- Dec	ember 31, 2023		;	\$_	812,265,867.33		
3-1/2 of Equalized Valuatio	n Bas	is (Municipal)		;	\$	28,429,305.36		

\*Equalized Valuation Basis is the average of the equalized valuation of real estate, including improvements, and the assessed valuation of Class II Railroad Property of the Borough of Peapack and Gladstone for the last three (3) preceding years.

# NOTE 3: LONG-TERM DEBT (CONTINUED)

# <u>CALCULATION OF "SELF-LIQUIDATING PURPOSE" SEWER UTILITY PER N.J.S. 40A:2-45</u>

Revenue from Fees, Rents, and Other Charges for

Year and Fund Balance

\$ 1,541,425.19

Deductions:

Operating and Maintenance Cost

\$ 1,428,290.00

Deferred Charges and Statutory Expenses

61,770.83

Total Deductions

1,490,060.83

Excess in Revenue - Self Liquidating

51,364.36

# SCHEDULE OF DEBT SERVICE FOR PRINCIPAL AND INTEREST FOR BONDED DEBT ISSUED AND OUTSTANDING AT DECEMBER 31, 2023

CALENDAR		GENERAL IM		TOTAL		
<u>YEAR</u>		<u>PRINCIPAL</u>		INTEREST		
			_		_	0.40 77.4.00
2024	\$	279,000.00	\$	37,774.00	\$	316,774.00
2025		284,000.00		31,636.00		315,636.00
2026		285,000.00		25,388.00		310,388.00
2027		285,000.00		19,118.00		304,118.00
2028		290,000.00		12,848.00		302,848.00
2029		294,000.00		6,468.00		300,468.00
	_		_			
	\$_	1,717,000.00	\$_	133,232.00	\$	1,850,232.00

# NOTE 3: LONG-TERM DEBT (CONTINUED)

General Serial Bonds:

\$2,882,000.00 General Obligation Refunding Bonds of 2017 due in annual installments through 2029 at variable interest rates.

\$1,717,000.00

\$1,717,000.00

## NOTE 4: FUND BALANCES APPROPRIATED

Fund balances at December 31, 2023, which were appropriated and included as anticipated revenue in their own respective funds for the year ending December 31, 2024, as introduced were as follows:

 Current Fund
 \$1,700,000.00

 Sewer Utility Fund
 \$ 360,000.00

## NOTE 5: PROPERTY TAXES

Property taxes attach as an enforceable lien on property as of January 1. Taxes are levied based on the final adoption of the current year municipal budget, and are payable in four installments on February 1, May 1, August 1 and November 1. The Borough bills and collects its own property taxes and also the taxes for the County and the Regional School District. The collections and remittance of county and school taxes are accounted for in the Current Fund. Borough property tax revenues are recognized when collected in cash and any receivables are recorded with offsetting reserves on the balance sheet of the Borough 's Current Fund.

<u>Taxes Collected in Advance</u> - Taxes collected in advance and recorded as cash liabilities in the financial statements are as follows:

BALANCE	BALANCE
DECEMBER	DECEMBER
<u>31, 2023</u>	<u>31, 2022</u>
<b>#433 034 07</b>	めんイフ フフハ ハイ

Prepaid Taxes <u>\$133,831.97</u> <u>\$117,779.91</u>

## NOTE 6: COMPENSATED ABSENCES

The Borough of Peapack and Gladstone permits employees to accrue a limited amount of unused vacation and sick pay, which may be taken as time off or paid upon retirement or separation at an agreed-upon rate. The Borough annually appropriates the amounts that are required to be paid in that year's budget and no liability is accrued at December 31, 2023. The Borough has a Reserve in the Trust Other Fund of \$277,015.20 at December 31, 2023.

## NOTE 7: PENSIONS PLANS

Substantially all eligible employees participate in the Public Employees' Retirement System (PERS), or the Police, Firemen's Retirement System (PFRS) or the Defined Contribution Retirement System (DCRP), which have been established by state statute and are administered by the New Jersey Division of Pensions and Benefits. The Division issues a publicly available financial report that includes the financial statements and required supplementary information for the Public Employees Retirement System, Police and Firemen's Retirement System and Consolidated Police and Firemen's Pension Fund. These reports may be obtained by writing to the Division of Pensions and Benefits, P.O. Box 295, Trenton, New Jersey, 08625 or are available online at www.nj.gov/treasury/pensions/annrprts.shtml.

<u>Public Employees' Retirement System (PERS)</u> - The Public Employees' Retirement System (PERS) was established as of January 1, 1955, under the provisions of N.J.S.A. 43:15A, to provide retirement, death, disability and medical benefits to certain qualified members. The PERS is a cost-sharing multiple employer plan. Membership is mandatory for substantially, all full-time employees of the State of New Jersey or any county, municipality, school district or public agency, provided the employee is not required to be a member of another state-administered retirement system or other state pension fund or local jurisdiction's pension fund.

<u>Police and Firemen's Retirement System (PFRS)</u> - The Police and Firemen's Retirement System (PFRS) was established as of July 1, 1944, under the provisions of N.J.S.A. 43:16A. to provide retirement, death, and disability benefits to its members. The PFRS is a cost-sharing multiple-employer plan. Membership is mandatory for substantially, all full-time county and municipal police or firemen or officer employees with police powers appointed after June 30, 1944.

<u>Defined Contribution Retirement Program (DCRP)</u> - The Defined Contribution Retirement Program (DCRP) was established July 1, 2007, under the provisions of Chapter 92, P.L. 2007 and Chapter 103, P.L 2007, and was expanded under the provisions of Chapter 89, P.L. 2009. The DCRP provides eligible employees and their beneficiaries with a tax-sheltered, defined contribution retirement benefit, along with life insurance coverage and disability coverage.

### Vesting and Benefit Provisions

The vesting and benefit provisions for PERS are set by N.J.S.A. 43:15A and 43:36. All benefits vest after ten years of service, except for medical benefits, which vest after 25 years of service. Members may seek early retirement after achieving 25 years of service credit or they may elect deferred retirement after achieving ten years of service credit, in which case, benefits would begin the first day of the month after the member attains normal retirement age.

The vesting and benefit provisions for PFRS are set by N.J.S.A. 43:16A and 43:36. All benefits vest after ten years of service, except for disability benefits, which vest after four years of service. Retirement benefits for age and service are available at age 55. Members may seek special retirement after achieving 25 years of creditable service or they may elect deferred retirement after achieving ten years of service.

# Vesting and Benefit Provisions (Continued)

Newly elected or appointed officials that have an existing DCRP account or are a member of another State-administered retirement system are immediately vested in the DCRP. For newly elected or appointed officials that do not qualify for immediate vesting in the DCRP, employee and employer contributions are held during the initial year of membership. Upon commencing the second year of DCRP membership, the member is fully vested. However, if a member is not eligible to continue in the DCRP for a second year of membership, the member may apply for a refund of the employee contributions from the DCRP, while the employer contributions will revert back to the employer. Employees are required to contribute 5.5% of their base salary and employers contribute 3.0%.

## Funding Policy

The contribution policy for PERS is set by N.J.S.A. 43:15A and requires contributions by active members and contributing employers. State legislation has modified the amount that is contributed by the State. The State's pension contribution is based on an actuarially determined amount, which includes the employer portion of the normal cost and an amortization of the unfunded accrued liability. Funding for noncontributory group life insurance benefits is based on actual claims paid. For fiscal year 2023, the State's pension contribution was less than the actuarial determined amount. The local employers' contribution amounts are based on an actuarially determined rate, which includes the normal cost and unfunded accrued liability. During 2023, PERS provides for employee contributions of 7.50% of employees' base salary.

The contribution policy for PFRS is set by N.J.S.A. 43:16A and requires contributions by active members and contributing employers. State legislation has modified the amount that is contributed by the State. The State's contribution amount is based on an actuarially determined rate, which includes the normal cost and unfunded accrued liability. The local employers' contribution amounts are based on an actuarially determined rate, which includes the normal cost and unfunded accrued liability. For the fiscal year 2023, the State contributed an amount less than the actuarially determined amount. During 2023, PFRS provides for employee contributions of 10.00% of employees' base salary.

The Borough 's share of pension, which is based upon the annual billings received from the state, amounted to \$94,510.00 for 2023, \$95,781.00 for 2022 and \$116,676.00 for 2021.

Certain Borough employees are also covered by the Federal Insurance Contribution Act.

## <u>Accounting and Financial Reporting for Pensions – GASB 68</u>

The Governmental Accounting Standards Board (GASB) has issued Statement No. 68 "Accounting and Financial Reporting for Public Employees Pensions" which requires the State of New Jersey to calculate and allocate, for note disclosure purposes only, the unfunded net pension liability of Public Employees Retirement System (PERS) and the Police and Firemen's Retirement System (PFRS) of the participating municipality as of December 31, 2022. The statement does not alter the amounts of funds that must be budgeted for pension payments under existing state law.

Under accounting principles and practices prescribed by the Division of Local Government Services, Department of Community Affairs, State of New Jersey, any unfunded net pension liability of the municipality, allocated by the State of New Jersey, is not required to be reported in the financial statements as presented and any pension contributions required to be paid are raised in that year's budget and no liability is accrued at December 31, 2022

### Public Employees Retirement System (PERS)

At June 30, 2022, the State reported a net pension liability of \$1,131,032.00 for the Borough 's proportionate share of the total net pension liability. The total pension liability for the June 30, 2022 measurement date was determined by an actuarial valuation as of July 1, 2021, which was rolled forward to June 30, 2022. The Borough's proportion of the net pension liability was based on a projection of the Borough's long-term share of contributions to the pension plan relative to the projected contributions of all participating employers, actuarially determined. At June 30, 2022, the Borough's proportion was 0.0074945599 percent, which was a decrease of 0.0006840447 percent from its proportion measured as of June 30, 2021.

For the year ended June 30, 2022, the State recognized an actuarially determined pension benefit of \$364,895.00 for the Borough's proportionate share of the total pension expense. The pension expense recognized in the Borough's financial statements based on the April 1, 2022 billing was \$95,781.00.

Accounting and Financial Reporting for Pensions - GASB 68 (Continued)

Public Employees Retirement System (PERS) (Continued)

At June 30, 2022, the State reported deferred outflows of resources and deferred inflows of resources related to PERS from the following sources:

Differences between expected and actual experience	\$	Deferred Outflow of Resources 8,163.00	Deferred Inflow of Resources 7,199.00
Changes of assumptions		3,504.00	169,360.00
Net difference between projected and actual earnings on pension plan investments		46,812.00	
Changes in proportion and differences between Borough contributions and			
proportionate share of contributions			717,237.00
	\$_	58,479.00	\$ 893,796.00

Other local amounts reported by the State as the Borough's proportionate share of deferred outflows of resources and deferred inflows of resources related to pensions will be recognized in the State's actuarially calculated pension expense as follows:

Year Ended June 30,	<u>Amount</u>
2023	(\$240,466.40)
2024	(192,875.40)
2025	(167,552.40)
2026	(90,859.40)
2027	(143,563.40)
	(\$835,317.00)

Accounting and Financial Reporting for Pensions - GASB 68 (Continued)

Public Employees Retirement System (PERS) (Continued)

## Actuarial Assumptions

The collective total pension liability for the June 30, 2022 measurement date was determined by an actuarial valuation as of July 1, 2021, which rolled forward to June 30, 2022. These actuarial valuations used the following assumptions:

Inflation

Price 2.75% Wage 3.25%

Salary Increases

Through 2026 2.75-6.55%

Based on

Years of Service

Investment Rate of Return 7.00%

Pre-retirement mortality rates were based on the Pub-2010 General Below-Median Income Employee mortality table with an 82.2% adjustment for males and 101.4% adjustment for females, and with future improvement from the base year of 2010 on a generational basis. Post-retirement mortality rates were based on the Pub-2010 General Below-Median Income Healthy Retiree mortality table with a 91.4% adjustment for males and 99.7% adjustment for females, and with future improvement from the base year of 2010 on a generational basis. Disability retirement rates used to value disabled retirees were based on the Pub-2010 Non-Safety Disabled Retiree mortality table with a 127.7% adjustment for males and 117.2% adjustment for females, and with future improvement from the base year of 2010 on a generational basis. Mortality improvement is based on Scale MP-2021.

The actuarial assumptions used in the July 1, 2021 valuation were based on the results of an actuarial experience study for the period July 1, 2018 to June 30, 2021.

Accounting and Financial Reporting for Pensions - GASB 68 (Continued)

Public Employees Retirement System (PERS) (Continued)

### Long-Term Rate of Return

In accordance with State statute, the long-term expected rate of return on plan investments (7.00% at June 30, 2022) is determined by the State Treasurer, after consultation with the Directors of the Division of Investment and Division of Pensions and Benefits, the board of trustees and the actuaries. The long-term expected rate of return was determined using a building block method in which best-estimate ranges of expected future real rates of return (expected returns, net of pension plan investment expense and inflation) are developed for each major asset class. These ranges are combined to produce the long-term expected rate of return by weighting the expected future real rates of return by the target asset allocation percentage and by adding expected inflation. Best estimates of arithmetic rates of return for each major assets class included in PERS's target assets allocation as of June 30, 2022 asset are summarized in the following table:

		Long-Term
	Target	Expected Real
Assets Class	<u>Allocation</u>	Rate of Return
US Equity	27.00%	8.12%
Non-U.S. Developed Market Equity	13.50%	8.38%
Emerging Market Equity	5.50%	10.33%
Private Equity	13.00%	11.80%
Real Estate	8.00%	11.19%
Real Assets	3.00%	7.60%
High Yield	4.00%	4.95%
Private Credit	8.00%	8.10%
Investment Grade Credit	7.00%	3.38%
Cash Equivalents	4.00%	1.75%
U.S. Treasury's	4.00%	1.75%
Risk Mitigation Strategies	3.00%	4.91%

## Discount Rate

The discount rate used to measure the total pension liability was 7.00% as of June 30, 2022. The projection of cash flows used to determine the discount rate assumed that contributions from plan members will be made at the current member contribution rates and that contributions from employers and the nonemployer contributing entity will be based on 100% of the actuarially determined contributions for the State employer and 100% of actuarially determined contributions for the local employers. Based on those assumptions, the plan's fiduciary net position was projected to be available to make all projected future benefit payments of current plan members. Therefore, the long-term expected rate of return on plan investments was applied to all projected benefit payments in determining the total pension liability.

Accounting and Financial Reporting for Pensions - GASB 68 (Continued)

Public Employees Retirement System (PERS) (Continued)

<u>Sensitivity of the Borough's proportionate share of net pension liability to</u> changes in the discount rate

The following presents the Borough's proportionate share of the net pension liability of the participating employers as of June 30, 2022 respectively, calculated using the discount rate as disclosed above as well as what the Borough's proportionate share of the collective net pension liability would be if it was calculated using a discount rate that is 1-percentage point lower or 1- percentage point higher than the current rate:

	June 30, 2022			
	1%	1%		
	Decrease	Discount Rate	Increase	
	6.00%	<u>7.00%</u>	<u>8.00%</u>	
Borough's proportionate share				
of the pension liability	\$1,453,045.00	\$1,131,032.00	\$856,986.00	

### Special Funding Situation

In accordance with N.J.S.A. 43:16A-15, local participating employers are responsible for their own contributions based on actuarially determined amounts, except where legislation was passed which legally obligated the State if certain circumstances occurred. For PERS, the legislation which legally obligates the State is found in Chapter 133, P.L. 2001. This special funding situation is due to the State paying the additional normal cost related to benefit improvements from Chapter 133. Previously, this additional normal cost was paid from the Benefit Enhancement Fund (BEF). As of June 30, 2022, there is no net pension liability associated with this special funding situation as there was no accumulated difference between the annual additional normal cost under the special funding situation and the actual State contribution through the valuation date.

The amounts contributed by the State on behalf of the Borough under this legislation is considered to be a special funding situation as defined by GASB Statement No. 68, and the State is treated as a nonemployer contributing entity. Since the Borough does not contribute under this legislation directly to the plan (except for employer specific financed amounts), there is no net pension liability or deferred outflows or inflows to disclose in the notes to the financial statements of the Borough related to this legislation.

Accounting and Financial Reporting for Pensions - GASB 68 (Continued)

Public Employees Retirement System (PERS) (Continued)

### Special Funding Situation (Continued)

The non-employer contributing entities' total proportionate share of the non-employer contribution that is associated with the Borough as of December 31, 2022 was 0.0075245019%, The non-employer contributing entities' contribution and employer pension expense and related revenue for the year ended June 30, 2022 was \$2,830.00.

## Pension plan fiduciary net position

Detailed information about the pension plan's fiduciary net position is available in the separately issued Financial Report for the State of New Jersey Public Employees Retirement System (PERS). The report may be obtained at State of New Jersey Division of Pensions and Benefits P.O. Box 295 Trenton, New Jersey 08625-0295 http://www.state.nj.us/treasury/pensions

### Police and Firemen's Retirement System (PFRS)

At June 30, 2022, the State reported a net pension liability of \$2,287,090.00 for the Borough 's proportionate share of the total PFRS net pension liability. The total pension liability for the June 30, 2022 measurement date was determined by an actuarial valuation as of July 1, 2021, which was rolled forward to June 30, 2022. The Borough's proportion of the net pension liability was based on a projection of the Borough's long-term share of contributions to the pension plan relative to the projected contributions of all participating employers, actuarially determined.

At June 30, 2022, the Borough's proportion was 0.0208545900 percent, which was an increase of 0.0008451399 percent from its proportion measured as of June 30, 2021.

Accounting and Financial Reporting for Pensions - GASB 68 (Continued)

## Police and Firemen's Retirement System (PFRS) (Continued)

For the year ended June 30, 2022, the State recognized an actuarially determined pension benefit of \$21,388.00. The pension expense recognized in the Borough's financial statements based on the April 1, 2022, billing was \$233,203.00.

At June 30, 2022, the State reported deferred outflows of resources and deferred inflows of resources related to PFRS from the following sources:

		Deferred Outflow of	Deferred Inflow of
Differences between expected and actual experience	\$	Resources 108,046.00 \$	Resources 146,242.00
Changes of assumptions		6,542.00	300,487.00
Net difference between projected and actual earnings on pension plan investments		218,587.00	
Changes in proportion and differences between Borough contributions and			
proportionate share of contributions	***************************************	249,567.00	202,066.00
	\$_	582,742.00 \$	648,795.00

Other amounts reported as deferred outflows of resources and deferred inflows of resources related to pensions will be recognized in pension expense as follows:

Year Ended	
June 30	<u>Amount</u>
2023	\$ (109,892.80)
2024	(66,798.80)
2025	(63,183.80)
2026	161,325.20
2027	10,963.20
Thereafter	 1,534.00
	\$ (66,053.00)

Accounting and Financial Reporting for Pensions - GASB 68 (Continued)

Police and Firemen's Retirement System (PFRS) (Continued)

## **Actuarial Assumptions**

The total pension liability for the June 30, 2022 measurement date was determined by an actuarial valuation as of July 1, 2021, which rolled forward to June 30, 2022. This actuarial valuation used the following assumptions:

Inflation

Price 2.75% Wage 3.25%

Salary Increases

3.25-16.25% Based on years of Service

Investment Rate of Return

7.00%

Employee mortality rates were based on the Pubs-2010 amount-weighted mortality table with a 105.6% adjustment for males and 102.5% adjustment for females. For healthy annuitants, mortality rates were based on the Pubs-2010 amount-weighted mortality table with a 96.7% adjustment for males and 96.0% adjustment for females. Disability rates were based on the PubS-2010 amount-weighted mortality table with a 152.0% adjustment for males and 109.3% adjustment for females. Mortality improvement is based on scale MP-2021.

The actuarial assumptions used in the July 1, 2021 valuation were based on the results of an actuarial experience study for the period July 1, 2018 to June 30, 2021.

Accounting and Financial Reporting for Pensions - GASB 68 (Continued)

Police and Firemen's Retirement System (PFRS) (Continued)

## Long-Term Rate of Return

In accordance with State statute, the long-term expected rate of return on plan investments (7.00 percent at June 30, 2022) is determined by the State Treasurer, after consultation with the Directors of the Division of Investment and Division of Pensions and Benefits, the board of trustees and the actuaries. The long-term expected rate of return was determined using a building block method in which best-estimate ranges of expected future real rates of return (expected returns, net of pension plan investment expense and inflation) are developed for each major asset class. These ranges are combined to produce the long-term expected rate of return by weighting the expected future real rates of return by the target asset allocation percentage and by adding expected inflation. Best estimates of arithmetic rates of return for each major asset class included in PFRS's target asset allocation as of June 30, 2022 are summarized in the following table:

	Target	Long-Term Expected Real
Assets Class	Allocation	Rate of Return
US Equity	27.00%	8.12%
Non-U.S. Developed Market Equity	13.50%	8.38%
Emerging Market Equity	5.50%	10.33%
Private Equity	13.00%	11.80%
Real Estate	8.00%	11.19%
Real Assets	3.00%	7.60%
High Yield	4.00%	4.95%
Private Credit	8.00%	8.10%
Investment Grade Credit	7.00%	3.38%
Cash Equivalents	4.00%	1.75%
U.S. Treasury's	4.00%	1.75%
Risk Mitigation Strategies	3.00%	4.91%

Accounting and Financial Reporting for Pensions - GASB 68 (Continued)

Police and Firemen's Retirement System (PFRS) (Continued)

### Discount Rate

The discount rate used to measure the total pension liability was 7.00% as of both June 30, 2022. The projection of cash flows used to determine the discount rate assumed that contributions from plan members will be made at the current member contribution rates and that contributions from employers and the nonemployer contributing entity will be based on 100% of the actuarially determined contributions for the State employer and 100% of actuarially determined contributions for the local employers. Based on those assumptions, the plan's fiduciary net position was projected to be available to make all projected future benefit payments of current plan members. Therefore, the long-term expected rate of return on plan investments was applied to all projected benefit payments to determine the total pension liability.

# Sensitivity of the Borough's proportionate share of the net pension liability to changes in the discount rate

The following presents the Borough's proportionate share of the net pension liability of the participating employers as of June 30, 2022, calculated using the discount rate as disclosed above as well as what the Borough's proportionate share of the net pension liability would be if it was calculated using a discount rate that is 1-percentage point lower or 1- percentage point higher than the current rate:

	June 30, 2022				
_	1%	At Current	1%		
	Decrease	Discount Rate	Increase		
	6.00%	<u>7.00%</u>	8.00%		
Borough's proportionate share					
of the PFRS pension liability	\$3,275,346.00	\$2,387,090.00	\$1,647,614.00		

Accounting and Financial Reporting for Pensions - GASB 68 (Continued)

Police and Firemen's Retirement System (PFRS) (Continued)

#### Special Funding Situation

In accordance with N.J.S.A. 43:16A-15, local participating employers are responsible for their own contributions based on actuarially determined amounts, except where legislation was passed which legally obligated the State if certain circumstances occurred. The legislation which legally obligates the State is as follows: Chapter 8, P.L. 2000, Chapter 318, P.c. 2001, Chapter 86, P.L. 2001, Chapter 511, P.L. 1991, Chapter 109, P.c. 1979, Chapter 247, P.L. 1993 and Chapter 201, P.L. 2001. The amounts contributed by the State on behalf of the Borough under this legislation is considered to be a special funding situation as defined by GASB Statement No. 68, and the State is treated as a nonemployer contributing entity. Since the Borough does not contribute under this legislation directly to the plan (except for employer specific financed amounts), there is no net pension liability or deferred outflows or inflows to disclose in the notes to the financial statements of the Borough related to this legislation.

The non-employer contributing entities' total proportionate share of the collective net pension liability that is associated with the Borough as of December 31, 2022 and 2021 is 0.0208547700% and 0.00200092957% respectively, the non-employer contributing entities' contribution for the year ended June 30, 2022 and 2021 was \$52,890.00 and \$35,732.00, respectively and the employer pension expense and related revenue for the year ended June 30, 2022 and 2021 was \$49,014.00 and \$45,811.00, respectively.

At June 30, 2022 and 2021, the State's proportionate share of the net pension liability attributable to the Borough for the PFRS special funding situation is \$424,832.00 and \$411,334.00, respectively.

At June 30, 2022, the Borough's and State of New Jersey's proportionate share of the PFRS net pension liability were as follows:

Borough's Proportionate	Share of Ne	at Pension Liability	\$2.387.090.00
BUIUUUIIS FIUDUI IIUIIAI	5 OHALE ULINE	EL F CHOIUH LIADIII	Ψ2,307,030.00

State of New Jersey Proportionate Share of Net Pension Liability Associated with the Borough

424,832.00

\$2,811,922.00

## Pension plan fiduciary net position

Detailed information about the pension plan's fiduciary net position is available in the separately issued Financial Report for the State of New Jersey Police and Firemen's Retirement System (PFRS). The report may be obtained at State of New Jersey Division of Pensions and Benefits P.O. Box 295 Trenton, New Jersey 08625-0295 http://www.state.nj.us/treasury/pensions.

#### NOTE 8: CONTINGENT LIABILITIES

The Borough participates in several federal and state financial assistance grant programs. Entitlement to the funds is generally conditional upon compliance with terms and conditions of the grant agreements and applicable regulations, including the expenditures of funds for eligible purposes. These programs are subject to compliance and financial audits by the grantors or their representatives. As of December 31, 2023, the Borough does not believe that any material liabilities will result from such audits.

## NOTE 9: TAX APPEALS

There are several tax appeals filed with the State Tax Court of New Jersey requesting a reduction of assessments for the years 2023 and prior. Any reduction in assessed valuation will result in a refund of prior years taxes in the year of settlement, which may be funded from tax revenues through the establishment of a reserve or by the issuance of refunding bonds per N.J.S.A. 40A:2-51.

## NOTE 10: LITIGATION

The Borough is involved in several pending legal proceedings, the impact on the financial statements of which, either individually or in the aggregate, in the opinion of the Borough's legal counsel would not be material.

### NOTE 11: RISK MANAGEMENT

The Borough is exposed to various risks of loss related to torts; theft of, damage to, and destruction of assets; errors and omissions; injuries to employees; and natural disasters. The Borough maintains commercial insurance coverage covering each of those risks of loss. Management believes such coverage is sufficient to preclude any significant uninsured losses to the Borough. Settled claims have not exceeded this commercial coverage in any of the past three fiscal years.

New Jersey Unemployment Compensation Insurance - The Borough has elected to fund its New Jersey Unemployment Compensation Insurance under the "Benefit Reimbursement Method". Under this plan, the Borough is required to reimburse the New Jersey Unemployment Trust Fund for benefits paid to its former employees and charged to its account with the State. The Borough is billed quarterly for amounts due to the State. Below is a summary of Borough contributions, employee contributions, reimbursements to the State for benefits paid, and the ending balance of the Borough 's expendable trust fund for the current and previous two years:

Year	Employee Contributions	erest & Boroug Contributions	h	Amount Reimbursed	Ending Balance
2023 2022 2021	\$ 2,210.33 5,444.03 3,035.54	\$ 1,353.92 2,005.05	\$	1,084.36 1,520.49 3,780.39	\$ 54,567.21 52,087.32 46,158.73

### NOTE 12: LENGTH OF SERVICE AWARDS PROGRAM

The Borough of Peapack and Gladstone adopted an ordinance establishing a Length of Service Awards Program for the members of the Fire Department and First Aid Squad pursuant to N.J.S.A. 40A:14-183 et seq. Under this program, each volunteer of the Fire Department and First Aid Squad that performs the minimum amount of service will have an annual amount up to \$1,491.43 deposited into a tax deferred account. The Borough budgeted \$47,000.00 for the program in 2023.

The accompanying financial statements do not include the Borough 's Length of Service Awards Program's activities. The Borough 's Length of Service Awards Program's financial statements are contained in a separate review report, as required by state regulations.

### NOTE 13: INTERFUND RECEIVABLES AND PAYABLES

The following interfund balances remained on the balance sheet at December 31,2023:

<u>Fund</u>	Interfund <u>Receivable</u>		Interfund <u>Payable</u>
Current Fund	\$ 5,716.76	\$	438,539.74
Grant Fund	438,539.74		22,418.00
Animal Control Fund			4,641.00
Trust Other Fund			1,075.76
General Capital Fund	22,418.00		
Sewer Utility Operating Fund			16,267.50
Sewer Capital Fund	 16,267.50	_	
		_	
	\$ 482,942.00	\$	482,942.00

All balances resulted from the time lag between the dates that short-term loans were disbursed and payments between funds were received.

### NOTE 14: DEFERRED COMPENSATION PLAN

The Borough offers its employees a deferred compensation plan created in accordance with Internal Revenue Code Section 457. The plan, available to all Borough employees, permits them to defer a portion of their salaries until future years. The Borough does not make any contribution to the plan. The deferred compensation is not available to employees until retirement, death, disability, termination or financial hardships.

In accordance with the requirements of the Small Business Job Protection Act of 1996 and the funding requirements of Internal Revenue Code Section 457(g), the Borough 's Plan was amended to require that all amounts of compensation deferred under the Plan are held for the exclusive benefits of plan participants and beneficiaries. All assets and income under the Plan are held in trust, in annuity contracts or custodial accounts.

The Plan is administered by the Variable Annuity Life Insurance Company.

The Governmental Accounting Standards Board (GASB) has issued Statement No. 75, "Accounting and Financial Reporting for Postemployment Benefits Other Than Pensions". This statement establishes standards for measuring and recognizing liabilities, deferred outflows and inflows of resources, and expenses for postemployment benefits other than pensions. OPEB obligations are non-pension benefits that the municipality has contractually or otherwise agreed to provide employees once they have retired and, in most instances, will be for retirement health, prescription and dental insurance coverage.

Under current New Jersey budget and financial reporting requirements, the municipality is not required to fund any amounts in excess of their current costs on a pay-as-you-go basis or to accrue funds, create a trust or issue debt to finance their other post-employment benefit liability. Additionally, the Borough is not required to recognize any long-term obligations resulting from OPEB on their financial statements.

### Plan Description and Benefits Provided

The State Health Benefit Local Government Retired Employees Plan (the Plan) is a cost-sharing multiple-employer defined benefit other postemployment benefit (OPEB) plan with a special funding situation. It covers employees of local government employers that have adopted a resolution to participate in the Plan. The Plan meets the definition of an equivalent arrangement as defined in paragraph 4 of GASB Statement No. 75, Accounting and Financial Reporting for the Postemployment Benefits Other Than Pensions; therefore, assets are accumulated to pay associated benefits.

The Plan provides medical and prescription drug coverage to retirees and their covered dependents of the employers. Under the provisions of Chapter 88, P.L 1974 and Chapter 48, P.L. 1999, local government employers electing to provide postretirement medical coverage to their employees must file a resolution with the Division. Under Chapter 88, local employers elect to provide benefit coverage based on the eligibility rules and regulations promulgated by the State Health Benefits Commission. Chapter 48 allows local employers to establish their own age and service eligibility for employer paid health benefits coverage for retired employees.

### Plan Description and Benefits Provided (Continued)

Under Chapter 48, the employer may assume the cost of postretirement medical coverage for employees and their dependents who: 1) retired on a disability pension; or 2) retired with 25 or more years of service credit in a State or locally administered retirement system and a period of service of up to 25 years with the employer at the time of retirement as established by the employer; or 3) retired and reached the age of 65 with 25 or more years of service credit in a State or locally administered retirement system and a period of service of up to 25 years with the employer at the time of retirement as established by the employer; or 4) retired and reached age 62 with at least 15 years of service with the employer. Further, the law provides that the employer paid obligations for retiree coverage may be determined by means of a collective negotiations' agreement.

In accordance with Chapter 330, P.L. 1997, which is codified in N.J.S.A 52: 14-17.32i, the State provides medical and prescription coverage to local police officers and firefighters, who retire with 25 years of service or on a disability from an employer who does not provide postretirement medical coverage. Local employers were required to file a resolution with the Division in order for their employees to qualify for State-paid retiree health benefits coverage under Chapter 330.

The State also provides funding for retiree health benefits to survivors of local police officers and firefighters who die in the line of duty under Chapter 271, P.L.1989.

Pursuant to Chapter 78, P.L, 2011, future retirees eligible for postretirement medical coverage who have less than 20 years of creditable service on June 28, 2011 will be required to pay a percentage of the cost of their health care coverage in retirement provided they retire with 25 or more years of pension service credit. The percentage of the premium for which the retiree will be responsible will be determined based on the retiree's annual retirement benefit and level of coverage.

### **Contributions**

The Borough's contributions to SHBP for the years ended June 30, 2022, 2021 and 2020 were \$143,384.52, \$231,110.75, and \$194,879.50 respectively, which equaled the required contributions for each year.

### **Total Net OPEB Liability**

At June 30, 2022, the Plan reported a Liability of \$5,775,580.00 for the Borough's proportionate share of the collective Net OPEB liability. The total Net OPEB Liability measured as of June 30, 2022 was determined by an actuarial valuation as of June 30, 2021, which was rolled forward to June 30, 2022.

The Borough's proportion of the Net OPEB Liability was based on the ratio of the plan members of an individual employer to the total members of the Plan's nonspecial funding situation during the measurement period July 1, 2021 through June 30, 2022.

At June 30, 2022, the Borough's proportion was 0.035763 percent, which was an increase of 0.000513 percent from its proportion measured as of June 30, 2021.

For the year ended June 30, 2022, the State reported OPEB benefit of \$123,185.00. This OPEB benefit was based on the OPEB plans June 30, 2022 measurement date.

At June 30, 2022, the State reported deferred outflows of resources and deferred inflows of resources related to OPEB from the following sources:

	Deferred	Deferred
	Outflow of	Inflow of
	<u>Resources</u>	<u>Resources</u>
Differences between expected and		
actual experience	\$298,257.00	\$1,070,547.00
Changes of assumptions	770,775.00	1,971,094.00
Net difference between projected and actual		
earnings on OPEB plan investments	1,520.00	
Changes in proportion	579,690.00	1,178,685.00
	\$1,650,242.00_	\$4,220,326.00

Other local amounts reported by the State as the Borough's proportionate share of deferred outflows of resources and deferred inflows of resources related to OPEB will be recognized in the State's actuarially calculated pension (benefit)/expense as follows:

Year Ended	
<u>June 30,</u>	<u>Amount</u>
2023	(\$643,148.00)
2024	(643,610.00)
2025	(533,445.00)
2026	(304,536.00)
2027	(161,216.00)
2028-2029	(284,129.00)
	(\$2,570,084.00)

### Actuarial Assumptions and Other Inputs

The actuarial assumptions vary for each plan member depending on the pension plan the member is enrolled in. This actuarial valuation used the following actuarial assumptions, applied to all periods in the measurement:

Salary Increases:

Public Employees Retirement System (PERS):

Initial fiscal year applied Rate for all future years

2.75% to 6.55%

Police and Firemen's Retirement System (PFRS):

Rate for all future years

3.25% to 16.25%

### Actuarial Assumptions and Other Inputs (Continued)

PERS

Pub-2010 General classification headcount weighted mortality with fully generational mortality improvement projections from the central year using scale MP-2021

PFRS

Pub-2010 Safety classification headcount weighted mortality with fully generational mortality improvement projections from the central year using scale MP-2021

Actuarial assumptions used in the July 1, 2021 valuation were based on the results of the PFRS and PERS experience studies prepared for July 1, 2018 to June 30, 2021.

100% of active members are considered to participate in the Plan upon retirement.

### **Discount Rate**

The discount rate for June 30, 2022 was 3.54%. This represents the municipal bond return rate as chosen by the State. The source is the Bond Buyer Go 20-Bond Municipal Bond Index, which includes tax-exempt general obligation municipal bonds with an average rating of AA/Aa or higher. As the long- term rate of return is less than the municipal bond rate, it is not considered in the calculation of the discount rate, rather the discount rate is set at the municipal bond rate.

### Sensitivity of the Borough's Proportionate Share of the Net OPEB Liability to Changes in the Discount Rate

The following presents the Net OPEB Liability associated with the Borough's as of June 30, 2022, calculated using the discount rate as disclosed above as well as what the Net OPEB Liability would be if it was calculated using a discount rate that is 1-percentage point lower or 1-percentage point higher than the current rate:

		June 30, 2022	
	1.00%	At Discount	1.00%
	<u>Decrease (2.54%)</u>	Rate (3.54%)	<u>Increase (4.54%)</u>
Borough's proportionate share			
of the Net OPEB Liability	\$6,695,059.70	\$5,775,579.83	\$5,035,772.24

<sup>\*</sup>Salary increases are based on years of service within the respective plan.

### NOTE 16: FIXED ASSETS

Below is a summary of the General Fixed Assets Account Group for the year ended December 31, 2023:

	Balance December 31, <u>2022</u>	Additions	<u>Deletions</u>	Balance December 31, <u>2023</u>
Land and Improvements	\$5,630,235.00			\$5,630,235.00
Buildings	1,347,855.00			1,347,855.00
Machinery and Equipment	4,893,972.59	\$114,992.13		5,008,964.72
	\$11,872,062.59	\$114,992.13	\$-0-	\$11,987,054.72

### NOTE 18: SUBSEQUENT EVENTS

The Borough of Peapack and Gladstone has evaluated subsequent events occurring after the financial statement date through June 6, 2024 which is the date the financial statements were available to be issued. Based upon this evaluation, the Borough has determined that there are no subsequent events needed to be disclosed.

THIS PAGE INTENTIONALLY LEFT BLANK

BOROUGH OF PEAPACK AND GLADSTONE
SUPPLEMENTARY SCHEDULES – ALL FUNDS
YEAR ENDED DECEMBER 31, 2023

### CURRENT FUND

## SCHEDULE OF CASH

	REF.	ł	CURREN	CURRENT FUND	GRANT FUND
Balance, December 31, 2022	۷			\$ 4,215,897.00	€9
Increased by Receipts: Miscellaneous Revenue Not Anticipated	A-2	₩	226.263.21		·
Revenue Accounts Receivable	A-12	٠	929,504.99		
Property Taxes Receivable	A-8		14,692,729.68		
Petty Cash	A-6				
Tax Overpayments	A-14		16,605.00		
Due State of New Jersey-Sr. Citizens & Veterans Exemptions	A-9		10,750.00		
Prepaid Taxes	A-15		132,702.82		
Reserve for Redemption of Outside Liens	A-19		9,448.92		
Grants Receivable	A-24				1,239.19
Interfunds	A-7:A-23		77,790.82		22,418.00
Reserve for Prepaid Revenue- Municipal Relief Aid	A-21		26,186.45		
Reserve for Grants Unappropriated	A-26				27,112.57
-		ı		16,121,981.89	50,769.76
				\$ 20,337,878.89	\$ 50,769.76
Decreased by Disbursements:					
2023 Appropriations	A-3	↔	5,058,026.86		↔
Appropriation Reserves	A-13		314,969.06		
County Taxes	A-16		3,086,043.34		
Regional School Taxes	A-17		6,885,700.00		
Municipal Open Space Taxes	A-2		247,659.18		
Interfunds	A-7:A-23		275,272.35		39,451.76
Reserve for Grants Appropriated	A-25				11,318.00
Refund of Prior Year Revenue	A-1		5,013.00		
Petty Cash	A-6		125.00		
Reserve for Redemption of Outside Liens	A-19		33,496.09		
Reserve for Encumbrances/ Accounts Payable	A-18		59,431.94		
				15,965,736.82	50,769.76
Balance, December 31, 2023	۷			\$ 4,372,142.07	φ
	•				

### **CURRENT FUND**

### SCHEDULE OF CHANGE FUNDS

REF.

Balance, December 31, 2022 and December 31, 2023

Α

\$ 150.00

<u>"A-6"</u>

### SCHEDULE OF PETTY CASH

Increased by: Disbursements

A-4

\$ 125.00

Balance, December 31, 2023

Α

\$ 125.00

### CURRENT FUND

## SCHEDULE OF INTERFUNDS

	REF	TOTAL	GRANT	ANIMAL CONTROL TRUST FUND	TRUST OTHER FUND	GENERAL CAPITAL <u>FUND</u>	SEWER OPERATING <u>FUND</u>
Balance, December 31, 2022: Receivable Payable	4 4	1,663.95	\$ 399,087.98	\$ 1,653.20 \$	\$ 237,546.48	10.75 \$	
Receipts	A-4	77,790.82	39,451.76	1,653.20	27,724.45	6,711.41	2,250.00
Canceled Reserves	A-1	25.00			25.00		
Disbursements	A-4	275,272.35			266,321.69	6,700.66	2,250.00
Excess Animal Control Expenditures	A-2.2	4,641.00		4,641.00			
Balance, December 31, 2023: Receivable Payable	\$ & 4	5,716.76	\$ 438,539.74	\$ 4,641.00 \$	1,075.76 \$	ь   	

### CURRENT FUND

# SCHEDULE OF TAXES RECEIVABLE AND ANALYSIS OF PROPERTY TAX LEVY

BALANCE DECEMBER <u>31, 2023</u>	8.89	230,333.00	230,341.89	∢										
OVERPAYMENTS <u>APPLIED</u>	φ' 	3,056.48	3,056.48	A-2:A-14										
TRANSFER TO TAX TITLE LIENS	φ. 	4,970.27	4,970.27 \$	A-11										
CANCELED	\$	10.88	10.88 \$											
BY CASH 2023	199,815.90 \$	14,503,663.78	14,703,479.68	A-2		14,692,729.68 10,750.00	14,703,479.68	ROPERTY TAX LEVY		14,859,814.32	6,802,192.00	3,086,043.34	4,971,578.98	\$ 14,859,814.32
COLLECTION BY CASH 202	<del>•</del>	117,779.91	117,779.91 \$	A-2:A-15		€9	<i>Υ</i> Α <sup>™</sup>	ANALYSIS OF 2023 PROPERTY TAX LEVY	14,626,600.73 233,213.59	⇔¨	49	3,046,185.81 39,857.53	4,530,043.75 247,659.18 193,876.05	↔
2023 LEVY	<del>•</del>	14,859,814.32	\$ 14,859,814.32 \$		REF.	A-4 A-9			<i></i>		A-17	\$ A-16	A-2 A-1:A-2	
BALANCE DECEMBER <u>31, 2022</u>	199,824.79		199,824.79	∢		r 20 P.L. 1971							т) ed)	
	φ'	•	w	<u>REF.</u>		Collector-Treasurer Due from State of New Jersey Per Chapter 20 P.L. 1971			<u>TAX YIELD</u> General Purpose Tax: General Purpose Tax Added Taxes (54.4-63.1 et.seq.)	TOTAL	TAX LEVY Regional School Tax (Abstract)	county Tax (Abstract) County Tax Added	Local Tax for Municipal Purposes (Abstract) Municipal Open Space Tax (Including Added) Add: Additional Tax Levied Local Tax for Municipal Purposes Levied	
YEAR	Prior	2023				Collector Due from			TAX YIELD General Pur General Pu Added Taxe		TAX LEVY Regional S	County Taxes: County Tax (A County Tax Ao	Local Ta Municipi Add: Adv Local Ta	

10,750.00

\$ \_\_\_\_\_10,750.00

### BOROUGH OF PEAPACK AND GLADSTONE

### CURRENT FUND

### SCHEDULE OF DUE FROM/TO STATE OF NEW JERSEY PER CHAPTER 20, P.L. 1971 SENIOR CITIZENS AND VETERANS EXEMPTIONS

	REF.			
Balance, December 31, 2022 (Due From)	Α			\$ 3,231.22
Increased by: Senior Citizens Deductions Per Tax Billings Veterans Deductions Per Tax Billings .		\$	1,250.00 9,500.00	
				 10,750.00
				\$ 13,981.22
Decreased by:				
Received From State of New Jersey	A-4			 10,750.00
Balance, December 31, 2023 (Due From)	Α			\$ 3,231.22
CALCULATION OF	STATE'S SHARE	OF		
2023 SENIOR CITIZENS A				
Senior Citizens and Veterans Deductions:				

A-8

Per Tax Duplicate

### **CURRENT FUND**

### SCHEDULE OF PROPERTY ACQUIRED FOR TAXES AT ASSESSED VALUATION

REF.

Balance, December 31, 2022 and December 31, 2023

Α

\$ 139,900.00

<u>"A-11"</u>

### SCHEDULE OF TAX TITLE LIENS

Balance, December 31, 2022	А	\$ 18,706.92
Increased by: Transfer From Taxes Receivable	A-8	4,970.27
Balance, December 31, 2023	Α	\$ 23,677.19

BOROUGH OF PEAPACK AND GLADSTONE

CURRENT FUND

# SCHEDULE OF REVENUE ACCOUNTS RECEIVABLE

BALANCE DECEMBER 31, 2023

COLLECTED

ACCRUED IN 2023

BALANCE DECEMBER 31, 2022

REF

Alcoholic Beverage Licenses					
	A-2 \$	\$	12,500.00 \$	12,500.00 \$	
Fees and Permits	A-2		7,825.00	7,825.00	
Health Officer:					
Fees and Permits	A-2		6,575.00	6,575.00	
Registrar:					
Fees and Permits	A-2		2,807.00	2,807.00	
Fire:					
Fees and Permits	A-2		3,197.00	3,197.00	
Zoning:					
Fees and Permits	A-2		4,000.00	4,000.00	
Engineering:					
Fees and Permits	A-2		5,600.00	5,600.00	
Police:					
Fees and Permits	A-2		1,808.25	1,808.25	
Land Use:					
Fees and Permits	A-2		11,800.00	11,800.00	
Tax Assessor:					
Fees and Permits	A-2		70.00	20.00	
Municipal Court:					
Fines and Costs	A-2	6,702.22	81,139.44	83,702.08	4,139.58
Construction Code Official:					
Fees and Permits	A-2		188,079.00	188,079.00	
Interest and Costs on Taxes	A-2		44,776.28	44,776.28	
Interest on Investments and Deposits	A-2		303,970.98	303,970.98	
Energy Receipts Tax	A-2		252,794.40	252,794.40	

4,139.58

929,504.99 \$

6,702.22 \$ 926,942.35 \$

Ø

A-4

⋖

REF

### **CURRENT FUND**

# SCHEDULE OF 2022 APPROPRIATION RESERVES

BALANCE <u>LAPSED</u>	9,238.28 12,951.81 2,598.92 1,869.41 7,620.89 27,632.33 100.12 9.88 3,008.14 21,407.68 22,555.34 1,100.14	43,081.56 24,882.36 19,052.59 229.94 1,592.50 925.83 892.76 5,696.48
	₩	
PAID OR CHARGED		20,893.46 633.32 2,324.64 1,533.78
	₩	
ADJUSTED <u>BUDGET</u>	9,238.28 12,951.81 2,598.92 1,869.41 7,620.89 27,632.33 100.12 9.88 3,008.14 21,407.68 22,555.34 72.42 1,100.14	63,975.02 25,515.68 21,377.23 229.94 1,592.50 2,459.61 892.76 5,771.48
	₩	
BALANCE 12/31/2022	9,238.28 12,951.81 2,598.92 1,869.41 7,620.89 28,632.33 100.12 9.88 3,008.14 21,407.68 22,555.34 72.42 1,100.14	37,338.56 25,314.03 19,377.23 229.94 1,592.50 1,466.61 892.76 5,696.48
	₩	
	Salaries and Wages: General Administration Municipal Clerk Tax Assessment Administration Land Use Board Zoning Cost Police Emergency Management Services Fire Fire Safety Official Streets and Road Repairs and Maintenance Public buildings and Grounds Board of Health Recreation Services and Programs Construction Official	Other Expenses: General Administration Mayor and Council Municipal Clerk Financial Administration Audit Services Computer Information Technology Revenue Administration ( Tax Collection) Tax Assessment Administration

### **CURRENT FUND**

# SCHEDULE OF 2022 APPROPRIATION RESERVES

	BALANCE		ADJUSTED	PAID OR	BALANCE
	12/31/2022	<b>2</b> 1	BUDGET	CHARGED	LAPSED
	\$ 72,319.87	\$ 78.	72,319.87 \$	21,497.39 \$	50,822.48
Engineering Services and Costs	4,788.15	.15	4,788.15	2,199.90	2,588.25
Cultural Heritage	344.63	.63	344.63		344.63
Land Use Board	17,342.52	.52	17,606.32	1,084.85	16,521.47
Group Insurance for Employees	121,790.92	.92	121,790.92	17,013.18	104,777.74
General Liability Insurance	2,529.77	.77	2,529.77		2,529.77
Workers Compensation Insurance	1,028.26	.26	1,028.26		1,028.26
Health Benefit Waiver	4,016.77	.77	4,016.77		4,016.77
Police	804.81	.81	25,696.93	24,716.77	980.16
Emergency Management Services	6,676.00	0.	8,575.00	1,899.00	6,676.00
Fire	8,905.39	.39	76,793.85	68,508.00	8,285.85
Fire Safety Official	1,746.25	.25	1,746.25		1,746.25
Fire Hydrant Services	16,245.24	.24	16,245.24	15,494.00	751.24
Streets and Road Repairs and Maintenance	7,552.44	44	44,905.05	29,124.71	15,780.34
Shade Tree Commission			3,900.00	3,900.00	
Garbage and Trash Removal	7,655.61	.61	7,655.61		7,655.61
Buildings and Grounds	25,813.79	.79	56,085.82	24,373.81	31,712.01
Vehicle Maintenance	2,050.29	.29	14,956.05	9,436.85	5,519.20
Board of Health	781.21	.21	781.21		781.21
Environmental Commission	150.12	.12	5,900.12	250.00	5,650.12
Animal Control	274.12	.12	274.12		274.12

### CURRENT FUND

# SCHEDULE OF 2022 APPROPRIATION RESERVES

		BALANCE 12/31/2022		ADJUSTED <u>BUDGET</u>	PAID OR CHARGED	BALANCE <u>LAPSED</u>
Construction Code Official Flectricity	↔	12,366.11 \$ 6.212.06	40	12,366.11 \$ 6.216.15	753.23 \$ 6.059.45	11,612.88 156.70
Street Lighting		4,073.23		4,100.26	3,581.45	518.81
Telephone		2,155.04		2,155.04	1,439.00	716.04
Water		1,156.54		1,156.54	892.27	264.27
Gasoline		6,105.19		6,717.41		6,717.41
Natural Gas		4,934.99		5,302.69	4,654.41	648.28
Landfill/ Solid Waste Disposal Cost		40,340.89		40,340.89	10,870.55	29,470.34
Contingent		2,000.00		2,000.00		2,000.00
Defined Contribution Retirement Fund		689.04		689.04		689.04
Social Security (O.A.S.I)		17,282.26		17,282.26		17,282.26
Recycling Tax		2,080.59		2,080.59		2,080.59
Municipal Court- Contractual		384.04		384.04		384.04
LOSAP- Fire Department		32,000.00		32,000.00	31,320.03	679.97
LOSAP- First Aid Squad	I	15,000.00		15,000.00	10,440.01	4,559.99
TOTAL	<b>↔</b>	663,834.24	- ₩	878,875.17 \$	314,969.06 \$	563,906.11
	REF	A:A-13			A-4	A-1
Balance, December 31, 2022 Encumbrances Payable	A:A-13 A-7	<del>07</del>	- β	663,834.24 215,040.93		
		<del>03</del>	<sub>φ</sub>	878,875.17		

### CURRENT FUND

### SCHEDULE OF TAX OVERPAYMENTS

	REF.			
Balance, December 31, 2022	Α		\$	13,727.49
Increased by: Overpayments in 2023	A-4		\$	16,605.00 30.332.49
Decreased by: Applied to Current Taxes Receivable Applied to Prepaid Taxes	A-8 A-15	\$ 3,056.48 1,129.15	_	4,185.63
Balance, December 31, 2023	A		\$	26,146.86

			<u>"A-15"</u>
	SCHEDULE OF PREPAID TAXES		
Balance, December 31, 2022	А		\$ 117,779.91
Increased by: Collection - 2024 Taxes Tax Overpayments	A-4 A-14	\$ 132,702.82 1,129.15	\$ 133,831.97 251,611.88
Decreased by: Applied to Taxes Receivable	A-8		117,779.91
Balance, December 31, 2023	А		\$ 133,831.97

### **CURRENT FUND**

### SCHEDULE OF COUNTY TAXES PAYABLE

REF.

Increased by: 2023 Tax Levy County Tax 2,458,842.49 245,805.63 County Open Space Preservation Tax 341,537.69 County Library Tax 39,857.53 County Added Taxes A-1:A-8 3,086,043.34 Decreased by: \$\_\_\_3,086,043.34\_ Disbursements A-4

<u>"A-17"</u>

### SCHEDULE OF REGIONAL SCHOOL TAXES PAYABLE

Balance, December 31, 2022	А	\$ 84,771.14
Increased by: 2023 Levy	A-1:A-8	6,802,192.00 \$ 6,886,963.14
Decreased by: Disbursements	A-4	6,885,700.00
Balance, December 31, 2023	Α	\$1,263.14_

### **CURRENT FUND**

### SCHEDULE OF ENCUMBRANCES/ACCOUNTS PAYABLE

Balance, December 31, 2022	Α		\$	275,263.87
Increased by: Transferred from 2023 Appropriations	A-3		\$	235,836.34 511,100.21
Decreased by: Transferred to Appropriation Reserves Canceled Disbursements  Balance, December 31, 2023	A-13 A-1 A-4 A:A-18	\$ 215,040.93 300.00 59,431.94	·  \$	274,772.87
	ANALYSIS OF BALANCE			
Encumbrances Payable- 2023 Appropriations Accounts Payable- Prior			\$	235,836.34 491.00
	A-18		\$	236,327.34

### **CURRENT FUND**

### SCHEDULE OF RESERVE FOR REDEMPTION OF OUTSIDE LIENS

	REF.	
Balance, December 31, 2022	А	\$ 24,047.17
Increased by:	A-4	9,448.92
Receipts	A-4	\$ 33,496.09
Decreased by: Disbursements	A-4	\$ 33,496.09

<u>"A-20"</u>

### SCHEDULE OF RESERVE FOR MASTER PLAN

Balance, December 31, 2022 and December 31, 2023

Α

\$\_\_\_\_\_5,087.16

### **CURRENT FUND**

### SCHEDULE OF RESERVE FOR PREPAID REVENUE- MUNICIPAL RELIEF AID

	REF.	
Balance, December 31, 2022	Α	\$ 13,096.20
Increased by: Receipts	A-4	\$ 26,186.45 39,282.65
Decreased by: Applied to Anticipated Revenue	A-2	 13,096.20
Balance, December 31, 2023	А	\$ 26,186.45

### **GRANT FUND**

### SCHEDULE OF ENCUMBRANCES PAYABLE

	REF.	
Balance, December 31, 2022	Α	\$ 3,000.00
Increased by: Grants Appropriated	A-25	\$ 50,196.00 \$ 53,196.00
Decreased by: Grants Appropriated	A-25	3,000.00
Balance, December 31, 2023	Α	\$50,196.00

<u>"A-23"</u>

### SCHEDULE OF INTERFUNDS

		DUE CURRENT <u>FUND</u>		DUE GENERAL CAPITAL FUND
Balance, December 31, 2022 (Due From)	Α	\$ 399,087.96	\$	
Receipts	A-4			22,418.00
Disbursements	A-4	39,451.76		
Balance, December 31, 2023				
Accounts Payable ( Due To) Accounts Receivable (Due From)	A A	\$ 438,539.72	\$ :	22,418.00

### GRANT FUND

## SCHEDULE OF GRANTS RECEIVABLE

BALANCE DECEMBER <u>31, 2023</u>		1,400.00	14.250.00	700.00		7,500.00	3,000.00		6,500.00	7,500.00	17,236.68		20,000.00	∢
_	s										1	6	e 	
JNAPPROPRIATED <u>APPLIED</u>	2,035.90	7 584 54			271,824.24							000 446 600	202,145.00	A-26
N N	S											6	9	
RECEIPTS								1,239.19				7	1,239.19	A-4
	€											6	9	
2023 <u>ACCRUED</u>	2,035.90 701.00	1,400.00		700.00	271,824.24			1,239.19				70 404 97	703,404.07	A-2:A-25
	↔											6	9	
BALANCE DECEMBER <u>31, 2022</u>			14,250.00			7,500.00	3,000.00		6,500.00	7,500.00	17,236.68		00.008,00	Ø
	8											6	9	
														REF.

PURPOSE

BALANCE

PRIOR

## BOROUGH OF PEAPACK AND GLADSTONE

### GRANT FUND

Ħ
$\frac{1}{2}$
PP
PR
ğ
S-
Z
RA
O
FOR
핑
RESER
P
J.E
SCHEDL

TRANSFERRED FROM

BALANCE

Federal Bulletproof Vest Partnership- prior years

Body Armor Replacement Fund- 2020 Body Armor Replacement Fund- 2022 Body Armor Replacement Fund- 2023 Alcohol Education Rehabilitation Fund- 2015
Alcohol Education Rehabilitation Fund- 2016
Alcohol Education Rehabilitation Fund- 2018
Alcohol Education Rehabilitation Fund- 2020
Alcohol Education Rehabilitation Fund- 2020

Somerset County Distracted Driver- 2022 Somerset County Distracted Driver- 2023

Somerset County DWI Grant

Somerset County Distracted Driver

DECEMBER 31, 2023		1,874.97	22.25	235.73	1,690.38	701.00	1,712.50	1,400.00	41.20	700.00	1,597,43	1,472.16						2000	0.45	6,500.00	6,500.00	25,000.00	916.67	1,944.00	5,960.74	1,853.76	1,239.19	400.00	400.00	15,000.00	9,686.00	14,250.00	2,000.00	523.55	271.824.24	5,146.48	396,899.85	•
	€9																																				69	
ENCUMBRANCES PAYABLE																												3,000.00									3,000.00	<
	↔													_	_	~ ~		_										_									ه" اا	
ENCUMBRANCES PAYABLE														4,247.30	7,252.64	13,514.00	7,524.29	7,584.54										3,000.00									50,196.00	<
	↔																																			1	65 II	
EXPENDED	353.45 826.82	160.93											1,213.24	4,289.60										000	1,956.00						000	00.000					11,318.00	•
2023 BUDGET APPROPRIATIONS	€	2,035.90				701.00		1,400.00		700.00								7,584.54									1,239.19								271.824.24		\$ 285,484.87 \$	( <
DECEMBER 31, 2022	353.45		22.25	235.73	1,690.38		1,712.50		41.20		1,597.43	1,472.16	1,213.24	8,536.90	7,252.64	13,514.00	7,524.29	2000	0.45	6,500.00	6,500.00	25,000.00	916.67	1,944.00	7,916.74	1,853.76	0000	400.00	1 000 00	15,000.00	9,686.00	14,250.00	2,000.00	523.55		5,146.48	169,928.98	<
	49																																				€9"	L

Smart Growth Planning Assistance
Smart Growth Planning Assistance-Marching Funds
Municipal Alliance Program-Match
NJ Local Library, Management
NJ Forestry Management-Match

Governor Connect Municipal Clerk

Recycling Tonnage Program- 2019
Recycling Tonnage Program- 2020
Recycling Tonnage Program- 2021
Recycling Tonnage Program- 2022
Recycling Tonnage Program- 2023
Recycling Tonnage Program- 2023
Green Communities Forestry Management

Space Study Grant

Somerset County Chief's Association Somerset County Youth Athletic Grant

Green Communities Match

Sustainable Jersey Small Grant Garden Club Somerset Hills County Municipal Planning Grant

County Cross Acceptance Grant

Help America Vote Municipal Stormwater Regulation Program

ARP (American Relief Program) Funding NJ DOT- 2019 Municipal Aid

Drunk Driving Enforcement Fund- 2015
Drunk Driving Enforcement Fund- 2015
Drive Sober or Get Pulled Over
Domestic Violence Training Program
Somereset County Click it or Tricket
New Jersey Highlands Council Planning Grant
Clean Communities Program- 2016
Clean Communities Program- 2017
Clean Communities Program- 2017
Clean Communities Program- 2019
Clean Communities Program- 2021
Clean Communities Program- 2021
Clean Communities Program- 2022

⋖

A-22

A-22

A-4

A-3.A-24

⋖

REF

### **GRANT FUND**

### SCHEDULE OF RESERVE FOR GRANTS - UNAPPROPRIATED

		BALANCE DECEMBER 31, 2022		RECEIPTS		APPLIED TO RECEIVABLE		BALANCE DECEMBER 31, 2023
Body Armor Replacement Fund Clean Communities Program ARP (American Rescue Plan) Funding	\$	2,035.90 7,584.54 271,824.24	\$	1,075.89 8,506.89	\$	2,035.90 7,584.54 271,824.24	\$	1,075.89 8,506.89
Alcohol Education and Rehabilitation Fund Lead Program - LGAP Stormwater Assistance Grant	_	701.00		129.79 2,400.00 15,000.00		701.00		129.79 2,400.00 15,000.00
	\$ =	282,145.68	\$_	27,112.57	. \$ <sub>=</sub>	282,145.68	\$ =	27,112.57
	REF.	Α		A-4		A-24		А

### TRUST FUND

## SCHEDULE OF CASH

041	3,412,554.25	1,986,126.43 5,398,680.68 1,814,514.02	50.00
OTHER	↔	266,321.69 362,648.77 47,766.25 247,659.18 3,564.25 917,976.36 88.00 48,256.00 37,045.93 54,800.00 473,793.84 65,999.25 236,424.04 1,084.36 916,543.26 38,144.82	<b>Ⅱ</b> •
ROL	10,544.40	5,440.30	01.00
ANIMAL CONTROL	↔	4,637,20 439,80 363,30 363,30 2,016,50 2,016,50 331,00	<b>  </b>
		₩ ₩	
REF.	В	Ф Ф Ф Ф Ф Ф Ф Ф Ф Ф Ф Ф Ф Ф Ф Ф Ф Ф Ф	ב
	Balance, December 31, 2022	Increased by Receipts: Reserve for Animal Control- Dog Licenses Due To State of New Jersey Due Current Fund Reserve for: Various Trust Deposits Recreation Deposits State Unemployment Insurance Payroll Deductions Payable Police Forfeited Funds Housing Rehabilitation- COAH Developers Escrow Deposits Due General Capital Fund Due General Capital Fund Reserves For: Various Trust Deposits Animal Control Expenditures Recreation Deposits Open Space Deposits State Unemployment Insurance Payroll Deductions Payable Developers Escrow Deposits	Dalalice, התכפוווטפן טון, בטבט

### TRUST FUND

### SCHEDULE OF DUE CURRENT FUND

		ANIMAL CONTROL	L	TRUST OTHER
	REF.			
Balance, December 31, 2022 Due From Due To	B B	\$ 1,653.20	\$	237,546 48
Receipts	B-1	363.30		266,321.69
Excess Animal Control Expenditures	B-4	4,641.00		
Reserve Canceled	B-3			25.00
Disbursements	B-1	2,016.50		27,724.45
Balance, December 31, 2023 Due To	В	\$4,641.00	_ \$	1,075 76

### TRUST FUND

# SCHEDULE OF RESERVE FOR VARIOUS DEPOSITS

BALANCE DECEMBER 31, 2023	\$ 2,372.46 486.00 277,015.20 814.85 22,700.00 68,310.34 25.00 35,466.08 1,382.18 7,000.00 5,000.00 9,981.23 175.00 7,038.92 600.00	\$ 438,367.26 B
DECREASES	17,842.00 200.00 166,900.00 280,032.50 1,300.00 2,196.00 51,700.00 300.00 4,184.34	524,654.84 473,793.84 25.00 50,836.00 524,654.84
	₩	φ
INCREASES	15,432.00 230.00 20,400.00 282,044.59 2,196.00 41,507.18 350.00 5,346.00 200.00	367,705.77 362,648.77 5,057.00 367,705.77
	₩	φ φ φ •
BALANCE DECEMBER <u>31, 2022</u>	4,782.46 456.00 277,015.20 814.85 169,200.00 66,298.25 1,325.00 35,466.08 11,575.00 7,000.00 5,000.00 9,981.23 125.00 5,877.26	595,316.33 B
	₩	₩
	charge DAA) Licenses	B-1 B-1 B-2 B-16
ACCOUNT	Due State of New Jersey - DCA Surcharge Parking Offense Adjudication Act (POAA) Accumulated Absences Recycling Tax Sale Premiums Police Outside Services Historic Preservation Commission Storm Recovery Friends of the Library Donation from Garden Club Liberty Park Renovations Escrow Deposits/ Tenant Security Due State of New Jersey- Marriage Licenses Private Police Donations	Receipts Accounts Payable Disbursements Canceled Accounts Payable

### TRUST FUND

### SCHEDULE OF RESERVE FOR ANIMAL CONTROL FUND EXPENDITURES

	REF.			
Balance, December 31, 2022	В		\$	8,891.20
Increased by: Dog Licenses	B-1		\$	4,637.20 13,528.40
Decreased by: Expenditures Under R.S.4:19-15.11 Excess in Animal Control Expenditures	B-1 B-2	· -	31.00 41.00	4,972.00
Balance, December 31, 2023	В		\$	8,556.40

### LICENSE FEES COLLECTED

<u>YEAR</u>	<u> </u>	TNUOMA
2022	\$	4,180.60
2021		4,375.80
	\$	8,556.40

### TRUST FUND

### SCHEDULE OF DUE TO STATE DEPARTMENT OF HEALTH - ANIMAL CONTROL TRUST FUND

	REF.		
Increased by: State Registration Fees Collected	B-1	\$	439.80
Decreased by: Paid to State Department of Health	B-1	_	436 80
Balance, December 31, 2023	В	\$	3 00

<u>"B-6"</u>

### SCHEDULE OF RESERVE FOR RECREATION DEPOSITS

Balance, December 31, 2022	В		\$ 85,582 68
Increased by: Receipts Accounts Payable	B-1 B-16	\$ 47,766.25 3,695.00	\$ 51,461 25 137,043 93
Decreased by: Disbursements Accounts Payable	B-1 B-16	\$ 65,999.25 1,375.50	67,374 75
Balance, December 31, 2023	В		\$ 69,669 18

### TRUST FUND

### SCHEDULE OF RESERVE FOR OPEN SPACE DEPOSITS

	REF.		
Balance. December 31, 2022	В		\$ 1,499,260.13
Increased by: Receipts- Open Space Tax Levy Accounts Payable	B-1 B-16	\$ 247,659.18 13,381.25	\$ 261,040 43 1,760,300 56
Decreased by: Disbursements Accounts Payable	B-1 B-16	\$ 236,424.04 188,987.15	425,411.19
Balance, December 31, 2023	В		\$ 1,334,889.37

<u>"B-8"</u>

### SCHEDULE OF RESERVE FOR STATE UNEMPLOYMENT INSURANCE

Balance, December 31, 2022	В		\$	52,087 32
Increased by: Interest Earned Employee Contributions	B-1	•	,353.92 ,210.33	3,564 25 55,651 57
Decreased by: Disbursements	B-1			1,084 36
Balance, December 31, 2023	В		\$	54,567.21

<u>"B-9"</u>

### BOROUGH OF PEAPACK AND GLADSTONE

### TRUST FUND

### SCHEDULE OF RESERVE FOR PAYROLL DEDUCTIONS PAYABLE

	REF.	
Balance, December 31, 2022	В	\$ 22,680 88
Increased by: Receipts	B-1	\$\frac{917,976 36}{940,657.24}
Decreased by: Disbursements	B-1	916,543 26
Balance, December 31, 2023	В	\$ 24,113 98

<u>"B-10"</u>

### SCHEDULE OF RESERVE FOR FLEX SPENDING PAYABLE

Balance, December 31, 2022 and December 31, 2023

В

\$\_\_\_\_1,692.26

### TRUST FUND

### SCHEDULE OF RESERVE FOR POLICE FORFEITED FUNDS

	REF.	
Balance, December 31, 2022	В	\$ 2,666 83
Increased by: Receipts	B-1	88.00
Balance, December 31, 2023	В	\$2,754 83_

<u>"B-12"</u>

### SCHEDULE OF RESERVE FOR FIRE PREVENTION

Balance. December 31, 2022 and December 31, 2023

В

2,093 05

54,800.00

### **BOROUGH OF PEAPACK AND GLADSTONE**

### TRUST FUND

### SCHEDULE OF RESERVE FOR HOUSING REHABILITATION-COUNCIL ON AFFORDABLE HOUSING

	REF.		
Balance, December 31, 2022	В	\$	1,169,926.17
Increased by: Receipts	B-1		48,256.00
Balance, December 31, 2023	В	\$	1,218,182.17
			<u>"B-14"</u>
SCHEDULE OF DUE GENERAL CA	APITAL FUND- OPEN SPACE TRUST FUND		
Lawrend ben			
Increased by: Receipts	B-1	\$	54,800.00
Decreased by:		_	= 1 000 00

B-1

Disbursements

### TRUST FUND

### SCHEDULE OF RESERVE FOR DEVELOPERS ESCROW DEPOSITS

	REF.		
Balance, December 31, 2022	В		\$ 190,976.89
Increased by:			
Receipts	B-1	\$ 37,045.93	
Accounts Payable	B-16	5,684.94	
			42,730.87
			\$ 233,707.76
Decreased by:	:		
Disbursements	B-1	\$ 38,144.82	
Accounts Payable	B-16	16,753.71	
			54,898.53
Balance, December 31, 2023	В		\$ 178,809.23

### TRUST FUND

### SCHEDULE OF RESERVE FOR ACCOUNTS PAYABLE

	REF.		
Balance, December 31, 2022	В		\$ 27,818.19
Increased by:			
Reserve for Open Space Deposits	B-7	\$ 188,987.15	
Reserve for Recreation Deposits	B-6	1,375.50	
Reserve for Various Trust Deposits	B-3	50,836.00	
Reserve for Developers Escrow Deposits	B-15	16,753.71	
			 257,952.36
			\$ 285,770.55
Decreased by:			
Reserve for Open Space Deposits	B-7	\$ 13,381.25	
Reserve for Recreation Deposits	B-6	3,695.00	
Reserve for Various Trust Deposits	<b>B-</b> 3	5,057.00	
Reserve for Developers Escrow Deposits	B-15	5,684.94	
			 27,818.19
Balance, December 31, 2023	В		\$ 257,952.36

### **GENERAL CAPITAL FUND**

### SCHEDULE OF CASH

	REF.			
Balance, December 31, 2022	С		\$	1,206,925.86
Increased by Receipts: Budget Appropriations: Capital Improvement Fund Improvement Authorizations Due Current Fund Grants Receivable Due Open Space Trust Fund	C-6 C-9 C-11 C-7 C-13	\$ 500,000.00 3,000.00 6,700.66 22,418.00 54,800.00	•,	586.918.66
			\$	1,793,844 52
Decreased by Disbursements: Contracts Payable Due Current Fund Due Grant Fund	C-8 C-11 C-12	\$ 541,397.06 6,711.41 22,418.00		570,526 47
Balance, December 31, 2023	С		\$	1,223,318.05

### **GENERAL CAPITAL FUND**

### ANALYSIS OF CAPITAL CASH

		BALANCE DECEMBER 31, 2023
Capital Improvement Fund	\$	72,601.08
Fund Balance		34,397.75
Grants Receivable		(144,032.75)
Contracts Payable		570,219.97
Due Grant Fund		(22,418.00)
Funded Improvement Authorizations		743,216.95
Unfunded Improvements Expended (Listed on C-5)	_	(30,666.94)
	\$ _	1,223,318.06
	REF.	С

### GENERAL CAPITAL FUND

### SCHEDULE OF DEFERRED CHARGES TO FUTURE TAXATION - FUNDED

	REF.	
Balance, December 31, 2022	С	\$ 2,210,000.00
Decreased by: Bonds Paid by Budget	C-10	493,000.00
Balance, December 31, 2023	С	\$1,717,000.00

### GENERAL CAPITAL FUND

# SCHEDULE OF DEFERRED CHARGES TO FUTURE TAXATION-UNFUNDED

BALANCE, 31, 2023	IMPROVEMENT AUTHORIZATIONS	128,833.06 7,500.00 35,000.00 36,000.00	6-0
ANALYSIS OF BALANCE, DECEMBER 31, 2023	ITURES	30,666.94 \$	
AN	EXPENDITURES		
д М П	DECEMBER 31, 2023	159,500.00 \$ 7,500.00 35,000.00 36,000.00	0
		<del>6</del> €	<b>∥</b> →
Д П	DECEMBER 31, 2022	7,500.00 \$ 7,500.00 35,000.00 36,000.00	0
		<del>∨</del>	<b>∥</b> →
			REF.
	IMPROVEMENT DESCRIPTION	Improvements to Highland Avenue and Trimmer Lane Various Capital Improvements- Replacement of Boiler Milling/Paving of Sections 1 & 3 of Mosle Road Various Road and Sidewalk Improvements	
	ORDINANCE <u>NUMBER</u>	955/956 992 1021 1057	

### GENERAL CAPITAL FUND

### SCHEDULE OF CAPITAL IMPROVEMENT FUND

	REF.	
Balance, December 31, 2022	С	\$ 91,107.08
Increased by: 2023 Budget Appropriation	C-2	\$ 500,000.00 591,107.08
Decreased by: Appropriated to Finance Improvements	C-9	 518,506.00
Balance, December 31, 2023	C	\$ 72,601.08

### GENERAL CAPITAL FUND

### SCHEDULE OF GRANTS RECEIVABLE

CAPITAL PROJECT/PROGRAM	D	BALANCE ECEMBER 31, 2022	DECREASED BY	BALANCE DECEMBER 31. 2023
Due from State of New Jersey Department of Transportation Grant	\$	144,032.75	\$	\$ 144,032.75
Department of Law & Public Safety Ordinance 1102	******	22,418.00	 22,418.00	
	\$	166,450.75	\$ 22,418.00	\$ 144,032.75
REF.		С	C-2	С

### GENERAL CAPITAL FUND

### SCHEDULE OF RESERVE FOR CONTRACTS PAYABLE

	REF.		
Balance, December 31, 2022	С	\$	755,638.65
Increased by: Charges to Improvement Authorizations	C-9	\$	355,978.17 1,111,616.82
Decreased by: Disbursements	C-2	_	541,397.05
Balance, December 31, 2023	С	\$_	570,219.77

### GENERAL CAPITAL FUND

### SCHEDULE OF IMPROVEMENT AUTHORIZATIONS

MBER 31, 2023	UNFUNDED		128,833.06				7,500.00		35,000.00				36,000.00											207,333.06	C.C.5			
BALANCE - DECEMBER 31 2023	FUNDED	2,658.30 \$		17 14	40.14	146.57	200.00	246.80	10,312.27	279.31	44,495.03	36,778.63	73,695.32	9,519.76	1,867.73	113,029.22	75,000.00	113.28	92,767.05	25,729.61	181,059.13		75,000.00	743,217.15 \$	O			
	REFUNDS	49																	3,000.00					3,000.00	C-2			
	EXPENDED	€														10,627.09			28,104.21		297,941.87	19,305.00		355,978.17	80			
2023	AUTHORIZATIONS	69																			479,001.00	19,305.00	75,000.00	573,306.00 \$		518,506.00		573,306.00
ABER 31 2022	1	49	128,833.06				7,500.00		35,000.00				36,000.00											207,333.06 \$	O	€9		<del>(у</del> )
RALANCE - DECEMBER 31 2022	FUNDED	2,658.30 \$		77.7	1 1	148.5/	200.00	246.80	10,312.27	279.31	44,495.03	36,778.63	73,695.32	9,519.76	1,867.73	123,656.31	75,000.00	113.28	117,871.26	25,729.61				522,889.32 \$	O			
ORDINANCE	AMOUNT -		175,000.00	470 000 00	0,000.00	27,000.00	8,000.00	860,000.00	295,000.00	203,000.00	250,000.00	68,829.05	476,000.00	30,000.00	175,000.00	1,510,000.00	688,618.00	185,746.00	348,354.00	100,000.00	479,001.00	19,305.00	75,000.00	<sub>∞</sub> "	REF.	C.6	2	
N C S C S C S C S C S C S C S C S C S C	DATE	06/25/02	08/14/11	07,00,70	01/03/10	0//23/13	07/23/13	07/23/13	04/12/16	07/19/16	06/27/17	10/24/17	06/12/18	12/18/18	06/25/19	06/09/20	07/20/21	06/14/22	06/14/22	06/14/22	06/13/23	09/26/23	12/19/23					
	IMPROVEMENT AUTHORIZATION	Various Improvements- Renovations to Fire House	Various Improvements- Highland Ave and Trimmer Lane	Vanous Capital Improvements:	Resultacing of Willow Avenue	Crosswalk Improvements to Highland Avenue & Main Stree!	Replacement of Boiler	Purchase of Backhoe	Milling/Paving of Sections 1 & 3 of Mosle Road	Milling/Paving of Portion of Willow Avenue	Various Capital Improvements	1046/1073/108( Improvements to Liberty Park	Various Road and Sidewalk Improvements	Paving of Willow Avenue	Paving of Tiger Hill Drive	Various Capital Improvements	Various Capital Improvements	Acquisition of New Case 2022-521G Wheel Loader	Various Capital Improvements	Improvements to Liberty Park	Various Improvements	Acquisition of Alcotest System- Police	Acquisition of Rescue Fire Truck			Capital Improvement Fund Dus Onan Shace Trust Fund		
CROINANCE	NUMBER	810/824/848	955/956	922					1021	1028	1041	1046/1073/1080	1057	1067	1075	1090	1102	1113	1114	1115	1123	1127	1135					

### GENERAL CAPITAL FUND

### SCHEDULE OF SERIAL BONDS PAYABLE

BALANCE	DECEMBER	<u>31, 2023</u>							1,717,000.00	1,717,000.00	O
		DECREASED	220,000.00 \$						273,000.00	493,000.00 \$	0-4
BALANCE	DECEMBER	31, 2022	220,000.00 \$						1,990,000.00	2,210,000.00 \$	ပ
			69						l	69	
	INTEREST	RATE		2.200%	2.200%	2.200%	2.200%	2.200%	2.200%		REF.
'n	023	AMOUNT		279,000.00	284,000.00	285,000.00	285,000.00	290,000.00	294,000.00		R
ANDING	R 31, 2			€							
OUTSTANDING	<b>DECEMBER 31, 2023</b>	DATE		12/01/2024	12/01/2025	12/01/2026	12/01/2027	12/01/2028	12/01/2029		
	AMOUNT OF	ORIGINAL ISSUE	1,400,000.00	2,882,000.00							
		OI	↔								
		DATE OF ISSUE	07/15/15	10/24/17							
		PURPOSE	General Improvement Bonds of 2015	Refunding Bonds of 2017							

### **GENERAL CAPITAL FUND**

### SCHEDULE OF DUE CURRENT FUND

	REF.	
Balance, December 31, 2022 (Due To)	С	\$ 10.75
Increased by: Receipts	C-2	\$ 6,700.66 \$ 6,711.41
Decreased by: Disbursements	C-2	\$6,711.41_

<u>"C-12"</u>

### SCHEDULE OF DUE GRANT FUND

Increased by: Disbursements	C-2	\$ 22,418.00
Balance, December 31, 2023 (Due From)	C	\$ 22,418.00

### GENERAL CAPITAL FUND

### SCHEDULE OF DUE OPEN SPACE TRUST FUND

	REF.	
Increased by: Receipts	C-2	\$54,800.00
Decreased by: Improvement Authorizations	C-9	\$54,800.00_

### **GENERAL CAPITAL FUND**

### SCHEDULE OF BONDS AND NOTES AUTHORIZED BUT NOT ISSUED

ORDINANCE <u>NUMBER</u>	IMPROVEMENT DESCRIPTION	DEC	BALANCE EMBER 31, 2023
955/956	Improvements to Highland Avenue and Trimmer Lane	\$	159,500.00
992	Various Capital Improvements- Replacement of Boiler		7,500.00
1021	Milling/Paving of Sections 1 & 3 of Mosle Road		35,000.00
1057	Various Road and Sidewalk Improvements		36,000.00
		\$	238.000.00

### SEWER UTILITY FUND

### SCHEDULE OF CASH

	REF.	OPERATING CAPI	ITAL
Balance, December 31, 2022	D	\$994,204.06_\$749	,038.82
Increased by Receipts:			
Sewer Charges Receivable	D-7	\$ 1,032,130.88 \$	
Miscellaneous Revenue Anticipated  Due Current Fund	D-1:D-3 D-9	39,008.17 2,250.00	
Due Sewer Utility Operating Fund	D-12	•	,861.64
Due Sewer Capital Fund	D-11	51,135.18	
Capital Improvement Fund	D-16		,000.00
Deferred Charges	D-22		,267.50
Appropriation Refund Sewer Overpayments	D-4 D-8	7,732.97 3,504.42	
Sewer Overpayments	D-0		,129.14
		,	<u> </u>
		\$2,129,965.68\$840	,167.96
Decreased by Disbursements:			
2023 Budget Appropriations	D-4	\$ 1,366,792.40 \$	
2022 Appropriation Reserves	D-15	94,065.17	
Due Current Fund	D-9	2,250.00	125 10
Due Sewer Utility Operating Fund Due Sewer Capital Fund	D-12 D-11	34,861.64	,135.18
Contracts Payable	D-11 D-13	· ·	,257.00
30.11.43.3.7 4,43.3			,392.18
Balance, December 31, 2023	D:D-7	\$631,996.47_\$776	,775.78

### SEWER UTILITY FUND

### ANALYSIS OF CAPITAL CASH

		BALANCE DECEMBER 31, 2023
SEWER:		
Fund Balance	\$	19,754.31
Contracts Payable		30,450.00
Due Sewer Operating		(16,267.50)
Capital Improvement Fund		666,618.27
Improvement Authorizations - Funded:		
Ord. # 736 Acquisition of Sewer Department Equipment		839.13
Ord: #758 Acquisition of Sewer Department Equipment		2,131.04
Ord. # 862 Acquisition of Sewer Department Equipment		1,829.50
Ord. # 1062 Miller Lane Pump Station		8,061.39
Ord. # 1102 Various Sewer Improvements		0.07
Various Reserves for Expenditures	_	63,359.57
	•	770 775 70
	\$ =	776,775.78
<u>REF</u>	<u>-</u>	D:D-5

### SEWER UTILITY FUND

### SCHEDULE OF SEWER USE CHARGES RECEIVABLE

	REF.			
Balance, December 31, 2022	D		\$	66,808.42
Increased by: Sewer Charges Levied (Net)			s <sup>-</sup>	1,028,548.54 1,095,356.96
Decreased By: Collections Sewer Overpayments Applied Canceled	D-5 D-8	\$ 1,032,130.88 2,675.58 502.07		1,035,308.53
Balance, December 31, 2023	D		\$	60,048.43

### SEWER UTILITY FUND

### SCHEDULE OF SEWER USE CHARGE OVERPAYMENTS

	REF.	
Balance, December 31, 2022	D	\$ 2,675.58
Increased by: Receipts	D-5	\$\frac{3,504.42}{6,180.00}
Decreased by: Applied	D-7	2,675.58
Balance, December 31, 2023	D	\$3,504.42_

### SEWER UTILITY FUND

### SCHEDULE OF DUE CURRENT FUND

REF.

Increased by: Receipts	D-5	\$ 2,250.00
Decreased by: Disbursements	D-	\$ 2,250.00

### SEWER UTILITY CAPITAL FUND

# SCHEDULE OF IMPROVEMENT AUTHORIZATIONS

BALANCE DECEMBER 31, 2023 <u>FUNDED</u>	839.13 2,131.04 1,829.50 8,061.39 0.07	12,861.13	۵
CONTRACTS <u>PAYABLE</u>	\$8,550.00	38,550.00 \$	D-13
2023 AUTHORIZATIONS	\$ 38,550.00	38,550.00 \$	D-16
BALANCE DECEMBER 31, 2022 FUNDED AU	839.13 \$ 2,131.04 1,829.50 8,061.39 0.07	12,861.13 \$	Ω
<u> Б</u> Т	<b>ω</b>	₩ W	REF.
IMPROVEMENT DESCRIPTION	Acquisition of Sewer Department Equipment Acquisition of Sewer Department Equipment Acquisition of Sewer Department Equipment Miller Lane Pump Station Various Sewer Improvements Various Sewer Improvements		
ORDINANCE	736 758 862 1062 1102		

### SEWER UTILITY FUND

### SCHEDULE OF DUE SEWER UTILITY CAPITAL FUND

	REF.		
Balance, December 31, 2022 (Due From)	D	\$	6.04
Increased by: Disbursements	D-5	\$	34,861.64 34,867.68
Decreased by: Receipts	D-5	-	51,135.18
Balance, December 31, 2023 (Due To)	D	\$	16,267.50

<u>"D-12"</u>

### SEWER UTILITY CAPITAL FUND

### SCHEDULE OF DUE SEWER UTILITY OPERATING FUND

Balance, December 31, 2022 (Due To)	D	\$ 6.04
Increased by: Receipts	D-5	\$ 34,861.64 \$ 34,867.68
Decreased by: Disbursements	D-5	51,135.18
Balance, December 31, 2023 (Due From)	D	\$ 16,267.50

### SEWER UTILITY CAPITAL FUND

### SCHEDULE OF CONTRACTS PAYABLE

	REF.	
Balance, December 31, 2022	D	\$ 4,157.00
Increased by: Charges to Improvement Authorizations	D-10	\$ 38,550.00 \$ 42,707.00
Decreased by: Disbursements	D-5	12,257.00
Balance, December 31, 2023	D	\$30,450.00

### SEWER UTILITY FUND

### SCHEDULE OF ENCUMBRANCES PAYABLE

	REF.	
Balance, December 31, 2022	D	\$ 36,897.06
Increased by: 2023 Appropriations	D-4	\$ 39,178.28 76,075.34
Decreased by: 2022 Appropriation Reserves	D-15	 36,897.06
Balance, December 31, 2023	D	\$ 39,178.28

BOROUGH OF PEAPACK GLADSTONE

### SEWER UTILITY FUND

# SCHEDULE OF 2022 APPROPRIATION RESERVES

BALANCE <u>LAPSED</u>	18,255.91 65,894.96	3,459.69	87,610.56	D-1	
PAID OR CHARGED	\$ 94,065.17		94,065.17 \$	D-5	
	↔		₩		
BALANCE AFTER MODIFICATION	18,255.91 159,960.13	3,459.69	181,675.73 \$		144,778.67 36,897.06
	↔	1	<i>\$</i> ∥		<del>ν</del>
BALANCE DECEMBER <u>31, 2022</u>	18,255.91 123,063.07	3,459.69	144,778.67	۵	
	↔		₩		
				REF.	D -14
	Operating: Salaries and Wages Other Expenses	Contribution to Social Security System			Balance, December 31, 2022 Transfer of Encumbrances Payable

\$ 181,675.73

### SEWER UTILITY CAPITAL FUND

### SCHEDULE OF CAPITAL IMPROVEMENT FUND

	REF.		
Balance, December 31, 2022	D	\$	665,168.27
Increased by: Budget Appropriation	D-4	\$	40,000.00 705,168.27
Decreased by: Appropriated to Finance Improvement Authorizations	D-10		38,550.00
Balance, December 31, 2023	D	\$	666,618.27

### SEWER UTILITY CAPITAL FUND

### SCHEDULE OF RESERVE FOR VARIOUS DEPOSITS

### REF.

Balance, December 31, 2022 and December 31, 2023	D	\$ 63,359.57
	ANALYSIS OF BALANCE	
Reserve for Contribution in Aid of Construction Reserve for Sewer Pump Reserve for Capital Improvements- Shared S		\$ 29,359.57 9,000.00 25,000.00
		\$ 63,359.57

### SEWER UTILITY CAPITAL FUND

### SCHEDULE OF FIXED CAPITAL AUTHORIZED AND UNCOMPLETED

IMPROVEMENT DESCRIPTION	ORDINANCE <u>DATE</u>		BALANCE DECEMBER 31, 2022 AND 2023
Acquisition of Sewer Department Equipment	04/08/97	\$	57,000.00
Purchase of Mason Dump Truck	04/13/99	·	11,000.00
Purchase of Mason Dump Truck	05/10/05		21,600.00
Miller Lane Pump Station	09/11/18		75,000.00
Various Sewer Improvements	07/20/21	_	173,400.00
		_	
		\$_	338,000.00
	DEE		D
	REF.		D

<u>"D-19"</u>

### SCHEDULE OF FIXED CAPITAL

Balance, December 31, 2022 and December 31, 2023 \$ 8,384,348.85 D

### SEWER UTILITY CAPITAL FUND

### SCHEDULE OF DEFERRED RESERVE FOR AMORTIZATION

ORDINANCE NUMBER	IMPROVEMENT DESCRIPTION		BALANCE DECEMBER 31, 2022 AND 2023
736	Acquisition of Sewer Department Equipment	\$	57,000.00
758	Acquisition of Sewer Department Equipment		11,000.00
862	Acquisition of Sewer Department Equipment		21,600.00
1062	Miller Lane Pump Station		75,000.00
1102	Various Sewer Improvements		173,400.00
		\$_	338,000.00
	<u>RE</u>	<u> </u>	D

<u>"D-21"</u>

### BOROUGH OF PEAPACK GLADSTONE

### SEWER UTILITY CAPITAL FUND

### SCHEDULE OF RESERVE FOR AMORTIZATION

REF.

Balance, December 31, 2022 and December 31, 2023

D

\$ 8,384,348.85

<u>"D-22"</u>

### **BOROUGH OF PEAPACK GLADSTONE**

### SEWER UTILITY FUND

### SCHEDULE OF DEFERRED CHARGES- EXPENDITURE WITHOUT AN APPROPRIATION

	<u>REF.</u>	
Balance, December 31, 2022	D	\$16,267.50_
Decreased by: Budget Appropriation	D-4	\$16,267.50_

### PUBLIC ASSISTANCE FUND

### SCHEDULE OF CASH

	REF.	BALANCE FUND TOTAL		PUBLIC ASSISTANCE TRUST FUND I
Balance, December 31, 2022	E	\$ 3,446.91	\$	3,446.91
Increased by: Interest Earned		 113.74	_	113.74
Balance, December 31, 2023	E	\$ 3,560.65	\$_	3,560.65



### COMPARATIVE STATEMENT OF OPERATIONS AND CHANGE IN FUND BALANCE - CURRENT FUND

		YEAR 2023			YEAR 2022		
		<u>AMOUNT</u>	<u>%</u>		<u>AMOUNT</u>	<u>%</u>	
REVENUE AND OTHER INCOME REALIZED	!						
Fund Balance Utilized Miscellaneous - From Other Than	\$	1,700,000.00	9.17%	\$	1,750,000.00	9.80%	
Local Property Tax Levies Collection of Delinquent Taxes		2,023,221.38	10.91%		1,516,764.84	8.50%	
and Tax Title Liens		199,815.90	1.08%		188,416.17	1.06%	
Collections of Current Tax Levy		14,624,500.17	78.84%		14,394,366.60	80.64%	
Total Revenue	\$_	18,547,537.45	100.00%	\$_	17,849,547.61	100.00%	
EXPENDITURES							
Budget Expenditures:							
Municipal Purposes	\$	6,247,947.82	38.11%	\$	5,850,686.21	36.79%	
County Taxes		3,086,043.34	18.83%		3,030,214.02	19.05%	
Local School Taxes		6,802,192.00	41.49%		6,753,864.00	42.47%	
Municipal Open Space taxes		247,659.18	1.51%		238,033.42	1.50%	
Other Expenditures		9,065.81	0.06%		31,416.53	0.19%	
Total Expenditures	\$_	16,392,908.15	100.00%	\$	15,904,214.18	100.00%	
Excess in Revenue	\$	2,154,629.30		\$	1,945,333.43		
Fund Balance - January 1		2,385,036.58			2,189,703.15		
,	\$	4,539,665.88		\$	4,135,036.58		
Less: Utilization as Anticipated Revenue		1,700,000.00			1,750,000.00		
Fund Balance, December 31	\$_	2,839,665.88		\$	2,385,036.58		

### COMPARATIVE STATEMENT OF OPERATIONS AND CHANGE IN FUND BALANCE - SEWER UTILITY OPERATING FUND

		YEAR 2023			YEAR 2022		
		<u>AMOUNT</u>	<u>%</u>		AMOUNT	<u>%</u>	
REVENUE AND OTHER INCOME REALIZED							
Fund Balance Utilized	\$	380,000.00	24.65%	\$	340,000.00	22.60%	
Collection of Sewer Use Charges Miscellaneous		1,034,806.46 126,618.73	67.13% 8.22%		1,145,910.80 18,337.35	76.18% 1.22%	
Wilderland	-	120,010.73	0.22 /0	_	10,337.33	1.22/0	
<u>Total Revenue</u>	\$_	1,541,425.19	100.00%	\$	1,504,248.15	100.00%	
<u>EXPENDITURES</u>							
Budget Expenditures:							
Operating Capital Improvements	\$	1,428,290.00 40.000.00	93.35% 2.61%	\$	1,401,170.00	96.57%	
Deferred Charges and Statutory Expenditures		61,770.83	4.04%		46,927.00	3.23%	
Miscellaneous					2,815.50	0.20%	
Total Expenditures	\$	1,530,060.83	100.00%	\$_	1,450,912.50	100.00%	
Excess in Revenue	\$	11,364.36		\$	53,335.65		
Fund Balance, January 1		809,858.79			1,096,523.14		
	\$	821,223.15		\$	1,149,858.79		
Less: Utilization as Anticipated Revenue	_	380,000.00			340,000.00		
Fund Balance, December 31	\$	441,223.15		\$_	809,858.79		

### COMPARATIVE SCHEDULE OF TAX RATE INFORMATION

	<u>2023</u>	<u>2022</u>	<u>2021</u>
Tax Rate	<u>\$1.777</u>	\$1.838	\$1.891
Appointment of Tax Rate: Municipal	\$0.550	\$0.566	\$0.566
Municipal Open Space	\$0.030	\$0.030	\$0.030
County	0.371	0.382	0.399
Regional School	0.826_	0.860	0.896

### Assessed Valuation:

2023	\$_	823,106,400.00			
2022	-		\$ 785,120,100.00	-	
2021				\$	753,372,070.00

### COMPARISON OF TAX LEVIES AND COLLECTION CURRENTLY

A study of this tabulation could indicate a possible trend in future tax levies. A decrease in the percentage of current collection could be an indication of a probable increase in future tax levies.

<u>YEAR</u>	TAX <u>LEVY</u>	CASH COLLECTIONS	PERCENTAGE OF COLLECTIONS
2023	\$14,859,814.32	\$14,624,500.17	98.41%
2022	\$14,599,461.69	\$14,394,366.60	98.59%
2021	\$14,172,158.21	\$13,976,321.84	98.61%

### **DELINQUENT TAXES AND TAX TITLE LIENS**

This tabulation includes a comparison expressed in percentage of the total delinquent taxes, in relation to the tax levies of the last three years:

<u>YEAR</u>	AMOUNT OF TAX TITLE <u>LIENS</u>	AMOUNT OF DELINQUENT <u>TAXES</u>	TOTAL <u>DELINQUENT</u>	PERCENTAGE OF TAX <u>LEVY</u>
2023	\$23,677.19	\$230,341.89	\$254,019.08	1.71%
2022	\$18,706.92	\$199,824.79	\$218,531.71	1.50%
2021	\$13,949.53	\$189,993.24	\$203,942.77	1.44%

### PROPERTY ACQUIRED BY TAX TITLE LIEN LIQUIDATION

The value of property acquired by liquidation of tax title liens on December 31, on the basis of the last assessed valuation of such properties, was as follows:

<u>YEAR</u>	<u>AMOUNT</u>
2023	\$139,900.00
2022	\$139,900.00
2021	\$139,900.00

### COMPARATIVE SCHEDULE OF FUND BALANCES

	<u>YEAR</u>	BALANCE DECEMBER 31	UTILIZED IN BUDGET OF SUCCEEDING YEAR
Current Fund	2023	\$2,839,665.88	\$1,700,000.00
	2022	2,385,036.58	1,700,000.00
	2021	2,189,703.15	1,750,000.00
	2020	2,158,965.95	1,850,000.00
	2019	2,469,566.39	2,150,000.00
Sewer Utility Fund	2023	\$441,223.15	\$360,000.00
	2022	809,858.79	380,000.00
	2021	1,096,523.14	340,000.00
	2020	1,072,356.05	150,000.00
	2019	862,723.12	150,000.00

### OFFICIALS IN OFFICE AND SURETY BONDS

The following officials were in office during the period under audit:


<u>NAME</u>	<u>TITLE</u>	AMOUNT OF BOND
Mark A. Corigliano	Mayor	
John Sweeney	President of Council	
Amy Dietrich	Councilperson	
Donald Lemma	Councilperson	
Jamie Murphy	Councilperson	
Eric L. Quartello	Councilperson	
Jill Weible	Councilperson	
Nancy Bretzger	Borough Administrator, Borough Clerk, Human Resource Manager, Registrar	*
Steven K. Warner	Attorney	*
Michael Pitts	Director of Finance Qualified Purchasing Agent	*
Olu Ochei	Chief Financial Officer, Tax Collector	*
Edward L. Kerwin Jr	Tax Assessor	*
Nicole Izzo	Deputy Tax Assessor	*
Katherine Howes	Municipal Court Judge	*
Terry Van Allen	Court Administrator	*
Daniella Cordero	Deputy Court Administrator	*
Stephen Ferrante	Police Chief	*

### OFFICIALS IN OFFICE AND SURETY BONDS (CONTINUED)

<u>NAME</u>	<u>TITLE</u>	AMOUNT OF BOND
John McDermott	Fire Chief	*
William D. Ryden	Engineer	*
Frank Laguarina	Construction Code Official	*
Lucy Forgione	Health Officer	*
William Allen	Superintendent of Public Works	*
Brad Fagan	Public Works Director	*
Kingsley Hill	Emergency Management Coordinator	*
Dan Dolan	Recreation Director	*

<sup>\*</sup> Public Employees Faithful Performance Bond in force covering each employee for \$1,000,000.00 (Fidelity and Deposit Co of MD).

THIS PAGE INTENTIONALLY LEFT BLANK



### **GENERAL COMMENTS**

### CONTRACTS AND AGREEMENTS REQUIRED TO BE ADVERTISED FOR N.J.S.A. 40A:11-4

N.J.S.A. 40A:11-4 states "Every contract or agreement, for the performance of any work or the furnishing or hiring of any materials or supplies, the cost of the contract price whereof is to be paid with or out of public funds not included within the terms of Section 3 of this act, shall be made or awarded only after public advertising for bids and bidding therefore, except as is provided otherwise in this act or specifically by any other law. No work, materials or supplies shall be undertaken, acquired or furnished for the sum exceeding in the aggregate the amount set forth in, or the amount calculated by the Governor pursuant to Section 3 P.L. 1971 C. 198 (c.40A:11-3), except by contract or agreement."

Effective July 1, 2020, the bid threshold in accordance with N.J.S.A. 40A:11-4 is \$17,500.00 or up to \$44,000.00 if the borough has a qualified purchasing agent. The Borough has a qualified purchasing agent and increased the bid threshold to \$44,000.00 by resolution on August 15, 2023.

The governing body of the Municipality has the responsibility of determining whether the expenditures in any category will exceed \$44,000.00 within the fiscal year. Where questions arise as to whether any contract or agreement might result in violation of the statute, the Borough Counsel's opinion should be sought before a commitment is made.

The minutes indicated that bids were requested by public advertising for the following item:

### Milling and Paving

Inasmuch as the system of records did not provide for an accumulation of payments for categories for the performance of any work or the furnishing or hiring of any materials or supplies, the results of such an accumulation could not reasonably be ascertained. Disbursements were reviewed, however, to determine whether any clear-cut violations existed.

Our audit of expenditures did not reveal any individual payments, contracts or agreements in excess of the bid threshold "for the performance of any work or the furnishing or hiring of any materials or supplies," other than those where bids had been previously sought by public advertisement or where a resolution had been previously adopted under the provisions of N.J.S.A. 40A:11-6.

The minutes indicate that resolutions authorizing contracts or agreements for "Professional Services" were awarded during 2023 for the following professional services:

Borough Attorney
Borough Planner

Appraisal Servies
Registered Municipal Accountant

### COLLECTION OF INTEREST ON DELINQUENT TAXES AND ASSESSMENTS

The statute provides the method for authorizing interest and the maximum rates to be charged for the nonpayment of taxes or assessments on or before the date when they would become delinguent.

The governing body on January 3, 2023 adopted the following resolution authorizing interest to be charged on delinquent taxes:

WHEREAS, N.J.S.A. 54:4-67 permits the governing body of each municipality to fix the rate of interest to be charged for non-payment of taxes or assessments subject to any abatement or discount for the late payment of taxes as provided by law; and

WHEREAS, N.J.S.A. 54:4-67 has been amended to permit the fixing of said rate at 8% per annum on the first \$1,500.00 of the delinquency and 18% per annum on any amount in excess of \$1,500.00 and allows an additional penalty of 6% be collected against a delinquency in excess of \$10,000.00 on properties that fail to pay the delinquency prior to the end of the calendar year.

NOW, THEREFORE, BE IT RESOLVED, by the Mayor and Council of the Borough of Peapack and Gladstone, County of Somerset, State of New Jersey as follows:

- The Tax Collector is hereby authorized and directed to charge 8% per annum on 1. the first \$1,500.00 of taxes becoming delinquent after due date and 18% per annum on any amount of taxes in excess of \$1,500.00 becoming delinquent after due date and if a delinquency is in excess of \$10,000.00 and remains in arrears beyond December 31, an additional penalty of 6% shall be charged against the delinquency.
- 2. There will be a ten (10) day grace period on quarterly tax payments.
- Any payments not made in accordance with paragraph two of this resolution shall 3. be charged interest from the due date as set forth in paragraph one of this resolution.

### DELINQUENT TAXES AND TAX TITLE LIENS

The last tax sale was held on December 14, 2023 and was complete.

Inspection of tax sale certificates on file revealed that all tax sale certificates were available for audit.

The following comparison is made of the number of tax title liens receivable on December 31st of the last three years:

<u>YEAR</u>	NUMBER OF LIENS
2023	1
2022	1
2021	1

It is essential to good management that all means provided by statute be utilized to liquidate tax title liens in order to get such properties back on a tax paying basis.

### VERIFICATION OF DELINQUENT TAXES AND OTHER CHARGES

A test verification of delinquent charges and current payments was made in accordance with the regulations of the Division of Local Government Services, consisting of verification notices as follows:

### **TYPE**

Payments of 2024 Taxes	50
Payments of 2023 Taxes	50
Delinquent Taxes	25
Payments of Sewer Utility Charges	25

### **OTHER COMMENTS**

### Interfund Balances

Reference to the various balance sheets show the interfund balances remaining at year end. Transactions invariably occur in one fund which requires a corresponding entry to be made in another fund, thus, creating interfund balances. As a general rule all interfund balances should be closed at the end of the year. It is the Borough's policy to review and liquidate all interfund balances on a periodic basis.

### Purchasing

During the course of our audit; we noted canceled checks were not available for audit during our examination of purchase orders.

In accordance with N.J.A.C. 40A: 11-4 the Borough established their bid threshold at \$44,000.00 on August 15, 2023. Our examination of the Borough's financial records revealed that not all contracts over the bid threshold were awarded in the minutes by resolution of the governing body with a definite amount or a not to exceed amount along with a certification of funds.

### **RECOMMENDATIONS**

That canceled checks be available for audit.

\*That all contracts exceeding the bid threshold be awarded by separate resolution of the governing body with a definite amount or a not to exceed amount. A certification of funds should also be done at this time.

\*Prior Year Recommendation